

AIG Life Limited

Solvency & Financial Condition

Report 2018

Contents

SI	JMMAR	Υ	4
Α.	BUS	INESS AND PERFORMANCE	7
	A.1.	BUSINESS	7
	A.2.	UNDERWRITING PERFORMANCE	. 10
	A.3.	INVESTMENT PERFORMANCE	. 11
	A.4.	PERFORMANCE FROM OTHER ACTIVITIES	. 13
	A.5.	ANY OTHER MATERIAL INFORMATION	13
В.	SYS	TEM OF GOVERNANCE	. 15
	B.1.	GENERAL INFORMATION ON THE SYSTEM OF GOVERNANCE	. 15
	B.2.	FIT AND PROPER	22
	B.3.	RISK MANAGEMENT SYSTEM	23
	B.4.	INTERNAL CONTROL SYSTEM	27
	B.5.	INTERNAL AUDIT FUNCTION	28
	B.6.	ACTUARIAL FUNCTION	30
	B.7.	OUTSOURCING ARRANGEMENTS	. 31
	B.8.	ADEQUACY AND APPROPRIATENESS OF THE SYSTEM OF GOVERNANCE	32
	B.9.	ANY OTHER MATERIAL INFORMATION	32
C.	RISH	(PROFILE	. 34
	C.1.	INSURANCE RISK (UNDERWRITING RISK)	. 36
	C.2.	MARKET RISK	40
	C.3.	CREDIT RISK	43
	C.4.	LIQUIDITY RISK	46
	C.5.	OPERATIONAL RISK	. 48
	C.6.	OTHER MATERIAL RISKS	51
D.	VAL	UATION FOR SOLVENCY PURPOSES	53
	D.1.	ASSETS	53
	D.2.	TECHNICAL PROVISIONS	56
	D.3.	OTHER LIABILITIES	60
	D.4.	ALTERNATIVE METHODS FOR VALUATION	61
	D.5.	ANY OTHER MATERIAL INFORMATION	61
E.	CAP	ITAL MANAGEMENT	63
	E.1.	OWN FUNDS	63
	E.2.	SOLVENCY CAPITAL REQUIREMENT AND MINIMUM CAPITAL REQUIREMENT	69
	E.3. SO	USE OF DURATION-BASED EQUITY RISK SUB-MODULE IN THE CALCULATION OF THE LVENCY CAPITAL REQUIREMENT	. 71
	E.4.	DIFFERENCES BETWEEN THE STANDARD FORMULA AND ANY INTERNAL MODEL USED	. 71
	E.5.	NON-COMPLIANCE WITH THE MCR AND NON-COMPLIANCE WITH THE SCR	. 71
	E.6.	ANY OTHER INFORMATION	. 71

STATEMENT OF DIRECTORS' RESPONSIBILITIES IN RESPECT OF THE SOLVENCY AND FINANCIAL CONDITION REPORT (SFCR)	2
REPORT OF THE EXTERNAL INDEPENDENT AUDITORS TO THE DIRECTORS OF AIG LIFE LIMITED ('THE COMPANY')7	Ξ 3
F. APPENDICES TO THE SOLVENCY AND FINANCIAL CONDITION REPORT77	7
F.1. GLOSSARY	8
F.2. PUBLIC QRTs	9

Summary

AIG Life Limited (the "Company") is incorporated in the United Kingdom and registered in England and Wales. The Company is a wholly owned subsidiary of AIG Holdings Europe Limited whose ultimate parent company is American International Group, Inc. ('AIG Inc.'), a company incorporated in the State of Delaware, United States of America with headquarters in New York City.

The Company is authorised and regulated by the Prudential Regulation Authority (PRA) and regulated by the Financial Conduct Authority (FCA) in the UK.

AIG Life is a provider of Term Assurance, Whole of Life, Critical Illness and Income Protection in the individual and group markets. Its policyholders are predominantly in the UK with some policyholders in Gibraltar, the Isle of Man and the Channel Islands.

The purpose of the Solvency and Financial Condition Report (SFCR) as set out in Article 51 of the Solvency II Directive is to provide the reader with an understanding of the Company's Business and Performance, System of Governance, Risk Profile, Valuation for Solvency purposes and Capital Management.

Section A to the SFCR provides information on the Company's business, performance and significant events during the year.

AIG Life had a successful year in 2018, writing £77.8m of new business premiums (a 49% increase on 2017) resulting in an 11% share of the individual protection market. The Company generated UK GAAP pre-tax profits of £33.9m, including £5.3m of investment income. In addition, the Company successfully completed the acquisition of Ellipse, a group protection provider and launched a major partnership with Neilson Financial Services. AIG Life continues to apply industry leading measures to enhance its capital deployment and finished the year with a capital ratio of 223%.

Section B provides information on the Company's system of governance. This structure has four levels consisting of the Board, Board Committees, Executive Committees and Management Committees & Sub-Committees. The Company continues to align its management and governance structure to proactively respond to business and regulatory needs.

Section C provides information on the Company's risk profile over its Insurance Risk, Market Risk, Credit Risk, Liquidity Risk and Operational Risk. Mortality and morbidity risk are largely reinsured meaning the key risks faced are lapse risk, interest rate risk and expense risk. This section further provides an overview for each of these five risks, outlining their risk components, measures used to assess risks, risk concentration, risk mitigation techniques and the process for monitoring these risk mitigation techniques.

The Company has a strong, effective and embedded risk management framework. This is crucial to maintaining successful business operations and delivering sustainable, long-term profitability. Underpinning this framework is a strong risk culture articulated by senior leadership and embedded by management at multiple levels through the governance structure and risk management processes.

The Company's adherence to its quantified risk parameters is supported by ongoing risk identification. The Company draws together the analysis of its risk profile within its Own Risk and Solvency Assessment (ORSA) documents and in an Annual Risk Review of the Business Plan. This allows management to ensure that the risks accepted by the Company are aligned to its strategic objectives, which include seeking profitable growth opportunities and identifying areas of comparative advantage. It also helps management to avoid outsized risk exposures, relative to the Company's or peers' financial resources and to minimise the exposure to legal, regulatory and accounting risk.

Section D provides information on the valuation of assets and liabilities on the Company's Solvency II balance sheet and details of material differences from valuations in the financial statements. Key areas of valuation differences include technical provisions, deferred acquisitions costs, goodwill and deferred tax.

Section E provides information on the composition and quality of the Company's own funds and material changes in own funds composition during the year, as well as its capital management policy. The Company maintains robust and sufficient capital to ensure the safety and stability of the Company whilst meeting regulatory and other business needs. In order for the Company's capital base to provide security against material shocks, the Company would normally expect to hold sufficient capital to maintain a significant economic surplus. Available capital comprises total equity, and eligible Tier 2 and Tier 3 capital under Solvency II.

The Solvency II surplus represents the excess of the Company's total eligible own funds over the Solvency Capital Requirement (SCR). The Solvency II coverage is calculated as the ratio of the Company's total eligible own funds to the SCR. Both metrics are defined by the regulations. During the year, the company ensured compliance with Solvency II requirements including maintaining capital resources above the solvency capital requirements and the minimum capital requirements. As at 31 December 2018, the Standard Formula SCR is £119.7m covered by £267.4m of capital resources thus providing a healthy 223% coverage ratio (both with and without transitionals). The Minimum Capital Requirement was £45.7m. The Company has permission to use a Transitional Measure on Technical Provisions which current has no impact on the Solvency II results.

The Company has been fully compliant with the requirements of Solvency II since its commencement and it remains so.





Solvency & Financial Condition Report 2018

A. Business and Performance

This section of the report sets out the details regarding the Company's business structure, key operations, market positon and the financial performance for 2018.

- · Key elements of the section are:
- Business information;
- Underwriting Performance;
- Investment Performance; and
- Performance from other activities.

A. BUSINESS AND PERFORMANCE

A.1. BUSINESS

The 'Business' sub-section of the report provides an overview of the Company, and its legal position within the AIG Group, major lines of business and strategy and objectives.

A.1.1. COMPANY INFORMATION

AlG Life Limited (the "Company") is incorporated in the United Kingdom and registered in England and Wales. The Company is a wholly owned subsidiary of AlG Holdings Europe Limited whose ultimate parent company is American International Group, Inc. ('AlG Inc.'), a company incorporated in the State of Delaware, United States of America with headquarters in New York City.

AlG Life Limited was established in 2008 as Fortis Life, an innovative provider of long term life insurance, critical illness and income protection products sold through Independent Financial Advisers ("IFAs"), intermediaries and distribution partners. The Company was purchased by AlG Europe Holdings Limited ("AEHL", later AlG Holdings Europe Limited "AHEL"), part of American International Group ("AlG"), on 31st December 2014.

Products are sold to residents of the UK, Channel Islands, the Isle of Man and Gibraltar. The company is PRA authorised and regulated by the PRA and the FCA.

Registered Office
The AIG Building
58 Fenchurch Street
London EC3M 4AB
+44 (0) 20 7954 7000

External Auditors
PricewaterhouseCoopers LLP
1 Embankment Place
London WC2N 6RH
+44 (0) 20 7583 5000

Supervisory Authority (Prudential)
Prudential Regulation Authority (PRA)
20 Moorgate
London EC2R 6DA
+44 (0) 20 7601 4444

Supervisory Authority (Conduct)
Financial Conduct Authority (FCA)
12 Endeavour Square
London E20 1JN
+44 (0) 20 7066 1000

A.1.2. POSITION WITHIN THE GROUP LEGAL STRUCTURE

As stated above, AIG Life Limited is a wholly owned subsidiary of AHEL, domiciled in the UK with its head office at 58 Fenchurch Street London. AHEL is a wholly owned subsidiary of AIG International Holdings Limited, a Swiss incorporated company. Its ultimate parent company AIG Inc. is headquartered in New York City. The following chart shows, in simplified form, a structure chart of the Company and its ultimate parent as at 31 December 2018.



A.1.3. MATERIAL PARTICIPATING UNDERTAKINGS

The Company has no subsidiaries or material undertakings other than Group Risk Services Limited, including its 100% owned subsidiary, Group Risk Technologies Limited which transferred to AIG Life as part of the Ellipse acquisition.

A.1.4. MATERIAL LINES OF BUSINESS BY OPERATING SEGMENT AND SOLVENCY II

From an operating company perspective, AIG Life forms part of the Life module within the Life & Retirement division of AIG Inc.

AIG Life's products fall under two of the Solvency II Lines of Business (LOB), which are Life (75%) and Health (25%), measured by gross premium income 2018. AIG Life's Term Assurance and Whole of Life products are categorised under Life, with Critical Illness and Income Protection categorised under Health.

A.1.5. MATERIAL GEOGRAPHICAL LOCATIONS

AIG Life Limited operates within the United Kingdom, Channel Islands, Isle of Man and Gibraltar.

A.1.6. SIGNIFICANT EVENTS DURING THE REPORTING PERIOD

A.1.6.1. PURCHASE OF ELLIPSE

On the 31st December, AIG Life completed a transaction to purchase Ellipse from Munich Re. Ellipse are a specialist provider of group life risk protection in the UK. Ellipse's group protection capabilities, which include life, critical illness and income protection products, along with its technology-enabled business model, will position AIG Life to efficiently manage group risk schemes for companies of all sizes.

Ellipse was launched in 2009 and has grown to become the 6th largest UK group life provider. Ellipse had an 8% share of new business premiums and a 4% share of in-force premiums in 2017. As at May 2018, the company held approximately £64 million of in-force premiums and nearly 4,500 in-force policies covering over 370,000 lives.

A.1.6.2. LAUNCH OF NEILSON PARTNERSHIP

During 2018, AIG Life and Neilson Financial Services agreed a three-year partnership to provide life protection products in the UK over-50s market. From May 2018, AIG Life became the sole life insurance provider for protection products distributed by Neilson direct to consumers aged 50 plus. This is predominantly through the Guaranteed over 50s Life Insurance product which is sold under the British Seniors Brand. The product includes a new feature where policyholders have the option of taking a 50 per cent payout of the sum assured if they lapse their insurance after age 80 or 15 years, whichever is later.

A.1.6.3. OTHER BUSINESS EVENTS

- During 2018, AIG Life successfully launched partnerships with two Fintech companies: Habito and Yu Life.
- In August 2018, Yorkshire Building Society started to use AIG Life to provide critical illness and life insurance policies to its customers.
- In December 2018, AIG Life and Direct Line Group announced the UK's first direct-to-consumer life insurance partnership. As of summer 2019, AIG Life will provide life and critical illness products that can be bought over the phone or online via Direct Line and Churchill.

A.1.7. SIGNIFICANT EVENTS AFTER THE REPORTING PERIOD

There have been no significant post-reporting events. At the time of writing, the date and circumstances of Brexit are unclear. Nevertheless, AIG Life's business is largely insulated from the impact of a possible "No Deal" exit as we do not sell policies in the European Union.

Additionally, the transition from LIBOR to alternative risk free rates is ongoing and expected to occur in 2021. AIG Life has assessed that there is a limited impact on the business and have identified actions to mitigate this impact. AIG will continue to monitor developments on this issue within the industry and remain prepared for the transition.

A.2. UNDERWRITING PERFORMANCE

The 'Underwriting Performance' subsection of the report aims to provide quantitative and qualitative information of the Company's underwriting performance for the financial year 2018, and has been prepared on an UK GAAP basis which is the basis that the company prepares its financial statements in the UK.

A.2.1. UNDERWRITING PERFORMANCE BY MATERIAL LINES OF BUSINESS

The following table summarises the total premiums, claims and expenses for AIG Life as at the 31 December 2018 split by Solvency II Line of Business.

€'000	By Line of Business		Total	
£ 000	Life	Health SLT	Total	
Premiums written				
Gross	198,576	64,722	263,297	
Reinsurers' share	84,765	27,627	112,393	
Net	113,811	37,094	150,905	
Premiums earned				
Gross	198,576	64,722	263,297	
Reinsurers' share	84,765	27,627	112,393	
Net	113,811	37,094	150,905	
Claims incurred				
Gross	74,923	28,447	103,370	
Reinsurers' share	60,597	23,007	83,604	
Net	14,326	5,439	19,766	
Expenses Incurred	113,263	36,916	150,179	

Net claims and expenses exceed net premiums by £19.0m. Once change in reserves, coinsurance commission and investment income are included there is a UK GAAP pre-tax profit of £33.9m for 2018 as shown below.

AIG Life uses reinsurance to limit its exposure to underwriting risk and to reduce the volatility of its claims and underwriting performance. This is typical within the UK Life insurance market.

Currently AIG Life has arrangements with six different reinsurers in the UK market in addition to arrangements with the internal AIG reinsurer, AIRCO. These arrangements are monitored on an ongoing basis with a full review and retender process at regular intervals.

Period ended 31/12/2018	Total £'000
Gross Premiums	263,297
Reinsurers' share of premiums	(112,393)
Gross Claims	(103,370)
Reinsurers' share of claims	83,604
Change in Reserves	967
Coinsurance Cashflows	52,400
Commission Expenses	(104,143)
Non-Commission Expenses	(46,036)
Income from Direct Holdings Investments	(622)
Interest earned from Cash & Liquidity Fund	186
Pre-tax UK GAAP profit	33,892

The below table shows the underwriting performance from 2017. The increase in gross premiums and expenses incurred since 2017 reflects the continued growth of the business. Following the acquisition of Ellipse, net claims have increased significantly due to the lower levels of reinsurance on group business compared to individual.

	2017			
€'000	By Line of Business			
£ 000	Life	Health SLT	Total	
Premiums written				
Gross	130,571	58,472	189,044	
Reinsurers' share	56,322	25,222	81,544	
Net	74,249	33,250	107,499	
Premiums earned				
Gross	130,571	58,472	189,044	
Reinsurers' share	56,322	25,222	81,544	
Net	74,249	33,250	107,499	
Claims incurred				
Gross	61,856	24,371	86,226	
Reinsurers' share	58,253	22,951	81,204	
Net	3,603	1,420	5,023	
Expenses Incurred	73,396	32,868	106,264	

A.3. INVESTMENT PERFORMANCE

The 'Investment Performance' subsection of the report provides qualitative and quantitative information of the Company's investment performance for the financial year 2018.

A.3.1. NET INVESTMENT INCOME

Net investment income for AIG Life principally arises from high quality fixed income assets including corporate and government bonds.

Net investment return includes investment income, realised gains and losses and movement in unrealised gains and losses on financial assets held at fair value through profit. This amount is net of interest payable, investment expenses and impairment losses on financial assets. Interest income is recognised as accrued.

Net investment income

	2018 £'000	2017 £'000
Interest income from debt securities	4,979	4,541
Realised and Unrealised Gains/Losses	-9,935	2,046
Net Investment Return	-4,956	6,587

Net investment returns were lower in 2018 due to market value losses incurred on bond holdings as yields increased over 2018.

A.3.2. INVESTMENT ACTIVITIES BY ASSET CLASS AND CHANGES DURING THE REPORTING PERIOD

During 2018, AIG Life performed a Strategic Asset Allocation exercise in conjunction with our asset managers. This exercise aimed to optimise our asset portfolio within our internal risk appetite. The recommendation was to increase the holdings of investment grade corporate bonds via a reduction in gilt holdings. As at the end of 2018, these recommendations had largely been implemented.

A.3.2.1. INCOME AND EXPENSES ARISING FROM INVESTMENTS BY ASSET CLASS

The assets invested by the Company fall into the following asset classes:

1. Direct Bond Holdings £159,005k

The Company has invested in high-quality government and corporate bonds. Over 2018, £4,789k of income was earned and £9,935k of realised and unrealised losses were incurred.

2. Collective Investment undertakings £42,825k

The Company has invested in short-term money market funds, which provide access to a diversified pool of high credit quality assets. In the period ended 31st December 2018 the Company received interest on these assets of £190k. The fund management fees per annum range from 0.05% - 0.1% of funds under management.

3. Cash and cash equivalents: Bank deposits £1,275k

No material income or expenses were incurred in respect of these assets in the year ending 31st December 2018.

4. Participations £1,700k

With the purchase of Ellipse, the Company acquired Group Risk Services, with a net asset value of £1.7m.

A.4. PERFORMANCE FROM OTHER ACTIVITIES

The 'Performance from other activities' subsection of the report aims to provide an overview of the qualitative and quantitative information regarding income from other activities, other expenses and lease arrangements. For AIG Life there was no other material income or expenses.

A.5. ANY OTHER MATERIAL INFORMATION

As at 31 December 2018, there is no other material information regarding Business and Performance of the Company.



Solvency & Financial Condition Report 2018

B. System of Governance

The 'System of Governance' section of the report sets out details regarding the administration and management of the Company. The section also outlines the process of risk management and the fit and proper and outsourcing arrangements put in place.

Key elements of the sections are:

- Overview of the System of Governance;
- Fit and Proper;
- Risk Management System;
- Own Risk and Solvency Assessment;
- Outsourcing arrangements.

B. SYSTEM OF GOVERNANCE

B.1. GENERAL INFORMATION ON THE SYSTEM OF GOVERNANCE

The 'Overview of the System of Governance' subsection of the report aims to provide details of the Company's management structure along with roles and responsibilities and key functions of various committees and working groups.

B.1.1. MANAGEMENT AND GOVERNANCE STRUCTURE

AIG Life Limited adopts a robust approach to corporate governance; the governance framework is based upon the standards set out within the AIG Life Management Responsibilities Map which has been developed from the original corporate governance manual following the implementation of the Senior Managers & Certification Regime in December 2018. In addition, AIG Life, as a minimum, adopts corporate governance principles contained in the FCA and PRA Handbooks, together with the UK Corporate Governance Code, where relevant.

The objective of the Management Responsibilities Map is to clarify and formalise governance responsibilities within AIG Life by establishing a clear and comprehensive governance framework with appropriate procedures, systems and controls. The document sets out the governance arrangements and standards that exist to ensure that AIG Life is being managed in accordance with the relevant legislative and regulatory requirements and the policies and standards of the wider Group. Compliance with these standards and requirements will ensure that AIG Life meets not only the expectations of shareholders but also other key stakeholders in the businesses such as customers, employees, business partners and regulators.

Included in the governance framework is the AIG Life Enterprise Risk Management (ERM) framework which supports the Company's risk culture, and sets out the risk committees, risk reporting and risk controls. The ERM governance structure provides an oversight and decision-making framework within which material risks are regularly identified, assessed, monitored and managed together with utilising the outputs from the Solvency II Capital models where appropriate.

The AIG Life governance structure includes the following four levels:

- 1. The Board;
- 2. Board Committees:
- 3. Executive Committees; and
- 4. Management Committees & Sub-Committees.

It is designed to support the Company in embedding a strong risk culture through the integration of risk management with regulatory requirements and business activities such as strategy and planning. Each of the committees has a distinct role to play within the Company's governance framework.

B.1.1.1. BOARD OF DIRECTORS

The role of the AIG Life Board is to exercise effective control and oversight over the business, setting the tone from the top, to ensure the direction and performance of the business is aligned to the strategic objectives of the Company and its shareholders, and is managed in accordance with legislative and regulatory requirements.

The responsibilities of the AIG Life Board are contained within its Terms of Reference, including: guarding the interests of stakeholders; setting and maintaining a culture that has customers at the heart of how AIG Life business is conducted; formulating the strategy; approving business plans, policies and investment and divestment proposals; setting risk appetite; and reviewing business performance.

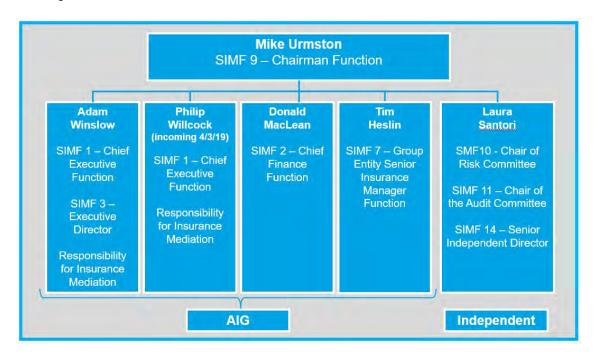
The AIG Life Board:

 Is regarded by all stakeholders as the champion of the Company's integrity, accountability, responsibility, ethics and behavioural values;

- Will meet regularly to exercise and discharge its obligations;
- Is responsible for controlling and directing the company in line with the expectations and requirements of its parent company and ultimate shareholder (AHEL);
- Is responsible for ensuring the business is compliant with all applicable legislative and regulatory requirements, including but not limited to, the PRA Fundamental Rules and the FCA Principles for Businesses:
- Has the authority and the duty to use adequate, necessary and proportional means in order to fulfil
 its responsibilities. The AIG Life Board as a whole is collectively accountable to the Company for
 adequately exercising its authority, powers and duties. The Company is duly represented by any
 Director or the Company Secretary for all matters within the limits set by the Board. The Boards
 may sub-delegate authority where appropriate;
- Is responsible for establishing the desired culture, and setting the policies and standards within
 which the company will operate, and directors are expected to demonstrate and to promote
 they remain appropriate; and
- Retains sufficient powers to enable the Directors to carry out their duties effectively and appropriately and to ensure the company is not exposed to undue risk of regulatory censure. In deciding which powers to retain, the AIG Life Board has given due consideration to industry best practice and relevant legislation, and has chosen to retain control over items with significant impact upon the company.

The Board is composed of a mix of executive directors, independent non-executive directors and a Group non-executive director, so as to achieve a balance of skills, experience, challenge and debate and so that no individual or small group of individuals can dominate its decision-making. Any major changes to the Company's business activities must receive Board approval prior to implementation.

The diagram below shows the AIG Life Board members as at 31 December 2018:

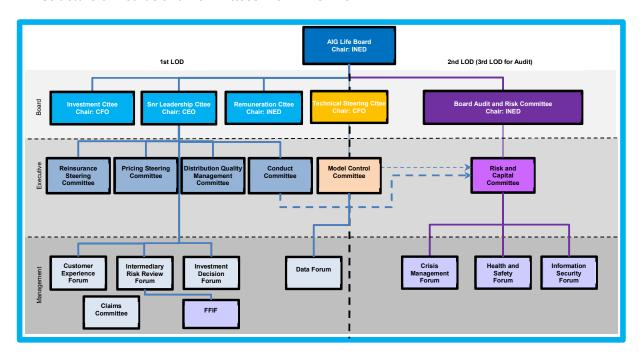


The Chief Actuary and Chief Finance Officer roles were separated in 2018.

B.1.1.2. BOARD COMMITTEES

There are a number of key governance committees within AIG Life which include the Board Audit and Risk Committee, Senior Leadership Committee and Investment Committee. The structure is shown in the diagram below.

Structure of Boards and Committees within AIG Life



The AIG Life Board Audit and Risk Committee - assists the Board in fulfilling its responsibilities for oversight of the effectiveness of risk management systems and internal controls, both financial and non-financial within the company.

The role of the Board Audit and Risk Committee (BARC) includes:

- Assisting the Board in discharging its responsibilities for the integrity of the Company's financial statements;
- Providing independent and objective assurance and oversight of the effectiveness of the systems
 of internal controls (financial, operational, compliance and risk management), including those
 systems and controls reviewed by Internal Audit;
- Monitoring the Company's compliance with legal and regulatory requirements;
- Providing oversight of the qualifications, independence and performance of External Audit;
- Reviewing solvency capital adherence to risk appetite;
- Overseeing risk management processes on behalf of the Board;
- Ensuring that risks are evaluated and plans for the management of such risks are effective; and
- Oversight of model development and changes, data quality and governance and the overall risk and control environment.

The BARC is part of the second and third lines of defence. The Committee is composed of the Independent Non-executive Directors, the Chief Executive Officer, and the Chief Financial Officer, with

the Chief Actuary, the Chief Risk Officer, the Chief Compliance Officer (CCO), the Head of Internal Audit, and the lead partner of the external auditors as standing invitees.

The BARC is a sub-committee of the Board, reporting directly to the Board on material issues which the Committee considers should be escalated for the Board's attention or action. In addition, documents such as the annual accounts must be reviewed by the BARC prior to being put before the Board.

The Senior Leadership Committee - the purpose of the Senior Leadership Committee (SLC) is to develop the AIG Life strategy (for example through the annual business and capital plans), and following Board approval implement it and effectively manage the business of the Company, ensuring its direction and performance is aligned to AIG Life's Business objectives and those of the Group whilst ensuring that it is managed in accordance with regulatory and legislative requirements, that all actions agreed with the Board are delivered to agreed standards and timescales, and that any actions from the agreed plans are proactively managed.

The SLC is composed of the CEO and senior management. The independent non-executive directors may interview proposed candidates for positions prior to their appointment.

The SLC monitors progress against the strategic plan, and where applicable develops and proposes material adjustments to the Board. It also maintains an oversight of the various strategic initiatives. The SLC reports into the Board via the CEO.

The Investment Committee - responsible for overseeing the performance of the assets held by AIG Life, identifying, developing and recommending appropriate investment strategies to the Board of Directors based on the needs of the business.

The Technical Steering Committee - has authority delegated from the Board, to provide thorough review of technical matters which include aspects of financial, actuarial and risk work which either require a significant degree of judgment, have complex underlying assumptions, or have effects or interactions across a number of bases or metrics, and are used as the basis for either management decision making or external reporting.

The Remuneration Committee - with authority delegated from the Board, to oversee remuneration arrangements. The committee considers and advises the Board in relation to the remuneration of management specifically ensuring avoidance of incentive programmes that encourage employees to take unnecessary or excessive risk.

B.1.1.3. KEY FUNCTIONS, ROLES AND RESPONSIBILITIES

Persons who effectively run the Company or have other key functions are required to meet the fit and proper requirements. The system of governance includes the risk management function, compliance function, actuarial function and internal audit function. Solvency II sets out specific responsibilities for each of these key functions. The responsibilities and reporting lines for each of these functions are set out in turn below:

Actuarial Function

The Actuarial Function is led by the Chief Actuary. The Chief Actuary works closely with the Company's CEO and is a member of the Senior Leadership Committee. The Chief Actuary reports to the CFO and also has a second reporting line to the AIG Chief Finance Actuary, Life Insurance. Under Solvency II, the Actuarial Function's responsibilities include the following tasks:

- Coordinating the calculation of technical provisions;
- Ensuring the appropriateness of the methodologies and underlying models used as well as the assumptions made in the calculation of technical provisions;
- Assessing the sufficiency and quality of the data used in the calculation of technical provisions;
- Comparing best estimates against experience.

The Actuarial Function is ultimately responsible for informing the Board of the reliability and adequacy of the calculation of technical provisions, the underwriting (pricing) policy of the company and the reinsurance policy of the company, which it does formally through the annual Actuarial Function Report.

Risk Function

AIG Life's ERM function oversees the delivery of the risk management framework. The function is led by the Chief Risk Officer (CRO) delivering entity-wide risk management. The CRO reports to the CEO, is a member of the Senior Leadership Committee and has a reporting line to the AIG Life and Retirement CRO

The ERM function supports the identification, measurement, management, monitoring and reporting of its major risk groupings, which include but are not limited to:

- Insurance Risk (including underwriting, reserving risk and catastrophe risk);
- Market Risk;
- Liquidity Risk;
- Credit Risk (including risks associated with utilisation of reinsurance and intermediary default risk);
- Operational Risk; and
- Business and Strategic Risk.

The ERM function implements the Company's risk management framework through a suite of risk policies and processes. The results and findings from these processes are reviewed, challenged and escalated through the Company's governance framework. The risk function supports the Business in the identification, assessment, management and monitoring of all risks across the risk taxonomy and provides reporting to the Risk and Capital Committee, Risk and Audit Committee and Board.

Compliance Function

The Compliance function provides compliance support to the Company, including a framework for Compliance risks to be identified, measured, managed, monitored and reported. Compliance works closely with the business to ensure that good customer outcomes and the right market behaviours are demonstrated. The Compliance function is led by the Chief Compliance Officer who is a member of the Senior Leadership Committee, reporting to the CEO and Chief Compliance Officer for Life & Retirement, and is supported by a team of compliance personnel providing compliance expertise in areas including conduct risk regulation, governance and monitoring and testing. Areas that are supported by the work of the Compliance team include:

- Advice to the business: Ensures the business complies with internal and regulatory requirements by providing pragmatic and customer centric advice;
- Training: Providing induction and refresher training on Compliance policies and procedures;
- Monitoring & Testing: To ensure that the business meets the requirements of the Compliance policies and procedures and assists the business to closes any identified gaps;
- Product Development: Compliance reviews all new and existing products to ensure that the customer is at the heart of everything the Company does and complies with regulatory requirements;
- Business oversight: Overseeing areas such as the sales process and financial promotions:
- Outsource and shared service providers: Ensuring its regulatory obligations are being adhered to.
- Regulatory developments: Ensuring that proposed and finalised applicable rules and policies published by regulatory bodies are examined, risk-assessed and distributed to the business.

Internal Audit Function

The Internal Audit function, is a 3rd line Group function which is responsible for establishing, implementing and maintaining an effective and efficient audit programme, taking into account the Company's activities, system of governance and risk management processes. The Internal Audit function is led by the Head of Internal Audit. The Head of Internal Audit reports on the audit program, its status, and the condition of the control environment directly to the Board through the BARC.

B.1.1.4. THE "THREE LINES OF DEFENCE" MODEL

The Company's enterprise risk management framework is based on the "Three Lines of Defence" model. This structure allows for each function and individual to have a clear understanding of their risk management responsibilities and aids embedding an effective risk culture across the Company.

Three Lines of Defence	
First Line of Defence	Senior management (executive/business/operational), along with all staff in the organisation are responsible for implementing and maintaining the controls necessary for achievement of the Company's strategic and business objectives, the ownership and management of its inherent risks, its compliance with corporate standards and its legal and regulatory obligations.
Second Line of Defence	The oversight functions (ERM and Compliance) are responsible for defining the risk framework and for monitoring the effectiveness of risk controls and for reporting their weaknesses or failures to the BARC. In this context, these functions are the "Second Line of Defence" against failure.
	Both functions also partner with the business in providing advice, guidance and challenge in managing their risks.
Third Line of Defence	The Internal Audit function delivers the "Third Line of Defence" by providing independent assurance to the Board, through the BARC, regarding the effectiveness of the First and Second Lines of Defence.

B.1.2. MATERIAL CHANGES IN THE SYSTEM OF GOVERNANCE DURING THE PERIOD

The following changes have taken place in relation to the systems of governance during 2018.

Board Membership

During the year, Mark Winlow resigned from the Board and was replaced by Laura Santori.

The Senior Managers & Certification Regime

The Senior Managers & Certification Regime (SM&CR) came into force on 10th December 2018. The regime applies to the most senior executive management and directors who are subject to regulatory approval. Under Section 59 of the Financial Services and Markets Act 2000 (FSMA), authorised firms are required to ensure that individuals seeking to perform one or more of the PRA–designated Senior Management Functions seek PRA approval prior to taking up their position. Under the new SM&CR the following tables shows the Senior Managers at AIG Life Limited and the positions held at 31 December 2018. The first table includes individuals performing Certification Functions, who are also considered Key Function Holders.

Name	Position
Mike Urmston	Chairman of the Board (SMF9)
Tim Heslin	Group Entity Senior Insurance Manager Function (SMF7)
Laura Santori	Chair of Audit Committee (SMF11)
	Senior Independent Director (SMF14)
Adam Winslow*	Chief Executive Officer Function (SMF1)
	Executive Director (SMF3)
	Responsibility for Insurance Mediation

Name	Position	
Donald MacLean	Chief Finance Function (SMF2)	
Chantal Bond	Chief Actuary (SMF20)	
Ruth Middleton	Chief Risk Officer (SMF4)	
Paul Pennant	Head of Internal Audit Function (SMF5)	
Shalini Pandita	Compliance Oversight (SMF16)	
	Money Laundering Reporting Officer (SMF17)	

^{*} New CEO Philip Willcock joining 4th March 2019, regulatory approval pending

The Certification Regime requires us to annually assess individuals performing key functions who are not Senior Managers approved by the FCA or PRA. These individuals must pass fit and proper tests and be issued with a certificate once a year and are shown in the below table.

Name	Position	
Jeremy Baldwin	Chief Investment Officer	
Debbie Bolton	Head of Underwriting & Claims Strategy	
Vicky Churcher	Intermediary Director	
James Cosma	Scheme Underwriting & Client Service Manager – Group	
	Protection	
Nicola Dryden	Partnerships Director	
Anne Durkin	Head of Reinsurance	
Matt Edmonston	Head of Change	
Andrew Gillam	Head of Finance	
Anna Graham	Chief Pricing Actuary (Intermediary)	
Sue Helmont	Head of Marketing	
Kathryn Hundleby	Head of Customer Services	
Kev Klamm	Head of I.T.	
Lee Lovett	Managing Director – Group Protection	
Mark Robinson	Assistant General Counsel	
Michael Ryan	Head of Capital & Asset Liability Management	
Martin Windle	Head of Strategy & Innovation	
Rachel Wood	Chief Pricing Actuary (Partnerships)	
Laura Young	Head of Human Resources	

B.1.3. REMUNERATION POLICY

The AIG Group compensation programme is structured so as to make enterprise-wide compensation decisions consistent with the Company's compensation philosophy. The implementation of the policy is overseen at AIG Life by the Remuneration Committee.

B.1.3.1. PRINCIPLES OF THE REMUNERATION POLICY

The guiding principles that form the foundation of the compensation philosophy and strategy are:

- Provide a market-competitive, performance-driven Total Direct Compensation (TDC) structure (TDC consists of base salary plus annual incentive plus long-term incentive as appropriate);
- Variable incentive compensation will be used to reward annual and long-term risk-adjusted performance and to provide exceptional pay opportunities for top performers at all levels within the Company;
- Weight TDC opportunities toward variable incentive compensation (both annual and long-term), which will increase as a percentage of total compensation at higher grade levels, while making sure that all variable incentive elements appropriately balance risk and reward; and

 Use performance measures to drive high-performance business results compared to relevant benchmarks and to achieve sustainable increases in the "intrinsic value" of the firm.

B.1.3.2. PERFORMANCE CRITERIA

To ensure fair, compelling, competitive and consistent compensation opportunities throughout the firm, employees are assigned to job grades based on their job responsibilities and compensation is administered under a structure that is anchored on competitive market data. Each job grade has a salary range and ranges for target annual incentives and long-term incentives.

The Company values differentiated incentive compensation. Managers have discretion in determining short term incentives (STI), so long as they stay within STI pools and differentiate individual performance. Decision aids are provided on how to make the compensation determination and manager toolkits are provided with advice on ways to recognize top performance and have better, continuous performance conversations with employees.

B.1.3.3. COMPENSATION

The TDC consists of the following elements: fixed basic salary, variable annual incentives and in some circumstances long-term incentives.

B.1.3.4. COMPENSATION AND RISK

The Company remains committed to continually evaluating and enhancing our risk management control environment, risk management processes and enterprise risk management functions, including through enhancements to its risk governance framework. The Company's compensation practices are integral parts of its approach to risk management, and the Board regularly monitors the Company's compensation programs to ensure they align with sound risk management principles. Since February 2018 this has been the responsibility of the Remuneration Committee.

B.1.4. MATERIAL TRANSACTIONS DURING THE PERIOD

On 29th June 2018, the Company issued 172,000 ordinary shares for consideration of £17,200,000. On 31st December 2018, the Company issued a further 603,000 ordinary shares for consideration of £60,300,000. AIG Holdings Europe remains our 100% shareholder.

B.2. FIT AND PROPER

The 'Fit and Proper' subsection of the report aims to provide a description of the Company's processes for assessing the fitness and propriety for persons who effectively run the Company or have other key functions.

B.2.1. ASSESSMENT OF FIT AND PROPER

Persons who effectively run the Company or have other key functions are required to meet the fit and proper requirements. The Company has established fit and proper policies and processes which comply with the Senior Managers & Certification Regime. The current process comprises of two stages:

B.2.1.1. PRE-APPOINTMENT

- References: The Company takes reasonable steps to obtain appropriate references from the
 person's previous employer(s) In the case of Senior Managers and Certification Staff, the
 reference must cover 6 years. DBS checks: Following receipt of the person's consent the
 Company obtains a Disclosure and Barring Service check.
- Credit checks: As an additional means to the person's financial soundness, the Company carries
 out a credit records check through a recognised agency.
- Other due diligence from publically available sources: This includes such other due diligence as may be appropriate in order to form an assessment of the person's fitness and propriety, including from publicly available sources such as the Financial Services Register and Companies House (in relation to testing the accuracy of declarations around directorships).

- Qualifications: Request and review evidence of relevant qualifications as appropriate.
- Application: Require a formal application with CV (containing the candidate's full employment history accounting for any gaps, and the reasons for leaving each employer) and ensure that the person is interviewed at an appropriate level in order to assess his or her competence, knowledge, experience and training (including the person's training needs and requirements), taking into account the duties that will be expected of that person as set out in the role profile for the position.

B.2.1.2. ONGOING POST-APPOINTMENT

The Company gathers the information it has collected as part of the recruitment process on the person's skills gaps and where appropriate develops a learning and development plan and induction programme.

The assessment for the pre-appointment stage is carried out by the Human Resources department and the person's proposed manager in the Company. Where the appointment is to a Board, the proposed appointee is also interviewed by one or more independent non-executive directors. In this case, the assessment will take account of the qualifications, knowledge and experience already existing within these bodies in order to ensure an appropriate diversity of these attributes among management. The ongoing assessments of suitability are carried out through the annual review and appraisal process. Senior Managers and Certification Staff undergo annual DBS checks, and the latter will be annually assessed as Fit and Proper by the Company and issued with a certificate to that effect. Fit and Proper checks take account of personal conduct, objectives, DBS checks, and qualifications and other learning.

B.2.1.3. TRAINING OF THE BOARD MEMBERS

The Chairperson is responsible for taking the lead in addressing the development needs of the Board as a whole with a view to enhancing its overall effectiveness as a team, and in identifying and meeting the development needs of individual directors. The directors undergo regular development and training programmes, including briefings on legislative and regulatory changes and on corporate governance issues. Under the direction of the Chairperson, the Company Secretary facilitates induction training and assisting with professional development as required. In addition individual Board members may identify further training needs.

B.3. RISK MANAGEMENT SYSTEM

B.3.1. RISK MANAGEMENT OVERVIEW, STRATEGY AND OBJECTIVES

The Company believes that a strong, effective and embedded risk management framework is crucial to maintaining successful business operations and delivering sustainable, long-term profitability. The Company achieves this through a strong risk culture articulated by effective ERM senior leadership and embodied by management at all levels through its governance structure and risk management processes.

AIG Life operates an ERM Framework. The framework outlines the various risk management elements and each section has associated risk management processes to support it, including:

- The regular risk identification, assessment, management and monitoring which is undertaken by each functional Head supported by the Risk Management team, this provides input to the quarterly key risk report for the BARC and ultimately Board.
- Risk Policies; including Risk Appetite and limits and minimum standards.
- Capital management including model governance, stress testing.
- The annual Strategy and Business planning cycle which includes the forward looking assessments of risk and solvency capital requirements, stress and scenario testing and reverse stress testing with the production of the Own Risk Solvency Assessment Report.
- Data management, IT and Information security.

 The regular monitoring of the control environment with risk and control assessments, and the monitoring of key risk indicators.

The AIG Life enterprise risk management framework is underpinned by the AIG Life risk policy framework which in turn is aligned to the various AIG Group risk policies. A quarterly self-assessment and breach reporting process is in place to confirm adherence to the respective policies.

AIG Life utilises the "Three Lines of Defence" model for risk management, as described in Section B.1.1 "Management and Governance Structure" above. Overseeing the Company's risk management framework is a risk governance structure that encompasses its principal business operations and risk areas and defines a framework of risk committees, risk reporting and risk controls embedded throughout the Company.

The Company's approach to risk-taking is quantified through its risk appetite statement which aligns the Company's strategic business goals against the risks it faces, ensuring that these risks are maintained at levels consistent with the Company's financial resources. This, in tandem with continuous management and monitoring of the Company's capital position, ensures that the Company continues to manage its business in an environment of controlled, proportionate risk-taking to generate sustainable earnings and deliver long-term value for AlG's shareholders.

The AIG Life Board has ultimate responsibility for development and oversight of the risk management framework; the Board delegates the management of risks within its risk appetite and the risk governance framework to the AIG Life Board Audit and Risk Committee and Risk Committee. These Committees in turn escalate matters of importance to the Board as needed.

B.3.2. RISK CULTURE

The Company has an ongoing commitment towards maintaining an effective risk culture, as it is critical to its success in maintaining and developing an effective risk management system. The five key elements which underpin the risk culture are:

- Visible Leadership senior management takes an active role in promoting the risk management framework.
- Communication internal communication to all levels of management and staff to describe and inform (to an appropriate level of detail) the risk framework (strategy, governance), risk policies/procedures and the company risk profile.
- Involvement appropriate contribution at all levels of management and staff to the processes of identifying, assessing, managing, monitoring and reporting risks. All Company's employees have a responsibility to manage risk.
- Compensation alignment of incentives to risk management objectives and use of risk adjusted performance measures to evaluate performance.
- Professional Development provision of information and appropriate levels of training to elevate individual competencies, and thereby organisational capabilities, in risk management across AIG.

This structure allows for each function and individual to have a clear understanding of their risk management responsibilities and aids embedding an effective risk culture across the Company. The current risk governance structure provides an oversight and decision-making framework within which material risks are continually identified, assessed, monitored and managed at a company level.

The risk governance structure has four distinct levels of committees (i.e. the Board, Board Committees, Executive Committees and Management Committees/Sub-Committees) and is designed to support the Company's efforts in embedding a strong risk culture through the integration of risk management with regulatory requirements and business activities such as strategy and planning. Each of these committees has a distinct role to play within the risk governance framework.

B.3.3. AIG LIFE ENTERPRISE RISK POLICY FRAMEWORK

As mentioned above, supporting these governance arrangements is an ERM Policy Framework which incorporates the key principles and standards in place. AIG Life has a suite of risk policies that align with AIG Group policy requirements as well as addressing local regulatory and business requirements.

The policies in place set out the high level principles and approach, supported by guidance documents and any other supporting materials as may be considered helpful to ensure consistent interpretation and application of each policy. Processes are specific to the Company reflecting the individual needs of the business but must respect the minimum standards set out within the relevant policies and guidance.

A master list of all risk policies in place is maintained by Risk Management and all policies and guidance documentation is reviewed on an annual cycle and/or updated on an ad hoc basis as circumstances demand.

Model and Risk Methodology Framework

AIG Life models use the Standard Formula to calculate the solvency capital requirement for the company. The methodologies to calculate these, and the models to do so, are documented to ensure consistent application and use. All AIG Life models are managed under the AIG Life model governance framework and changes to the models are reviewed and approved by the Model Control Committee, whilst also complying with the Group model governance requirements.

Risk Reporting

The Company monitors all risks through a combination of reports. This includes the Own Risk and Solvency Assessment and Key Risk Reports.

Risk Management also present a quarterly risk report to the BARC that provides an overview of the risk profile of the company and risk opinion which is based on ERM's oversight of the company's risk framework and risk exposures.

B.3.4. RISK MANAGEMENT WITHIN AIG LIFE

The Risk Management function sits as an independent second line function alongside Compliance. The CRO is a standing attendee of the Board and BARC, a member of the Senior Leadership Committee and either a member or attendee at Company governance meetings. As such the Company's strategy and day to day activities are subject to risk oversight and challenge. On an at least quarterly basis Risk Management prepares and presents a risk report to the BARC providing a risk opinion and highlighting the company's key risks to its strategy and operations.

B.3.5. OWN RISK AND SOLVENCY ASSESSMENT

The Own Risk and Solvency Assessment (ORSA) is a set of processes undertaken throughout the year to define, assess and manage the risk and solvency capital position of the Company's strategy and business plans. The ORSA process draws together the results and analysis delivered through each of the risk processes and provides a current and forward-looking assessment of the Company's risk profile and assesses the level of solvency capital required over the period of the plan.

The risk management processes that feed into the ORSA process include:

- Regular data quality and model assessments;
- The strategic and business planning cycle;
- Emerging risks assessment;
- Identification and assessment of key risks associated with the strategy;

- Capital management assessment and planning;
- Stress and scenario testing, and reverse stress testing, of the business model;
- Review of the risk management framework; and
- Review of the Actuarial Function report.

The ORSA report is co-ordinated and produced by Risk Management with inputs from the Business and in particular quantitative results, model assessments and capital assessments from the Actuarial Function, on behalf of the Board. A full review of the Company's ORSA is performed and compared to the regulatory solvency assessment and the company's solvency capital risk appetite to assess whether additional capital may be required over the period of the plan. The Board provides inputs at various stages throughout the process including agreeing the strategy, business plan and stress tests to be applied.

B.3.6. ORSA GOVERNANCE

The ORSA process forms an element of the AIG Life Risk Management Plan each year and this is reviewed and approved by the AIG Life Risk and Audit Committee. There is also an AIG Life ORSA Policy which is owned by the CRO and approved by the Board.

The ORSA report is usually produced in Q3/Q4 each year alongside the development of the strategy, annual business plan, and multi-year budget. The report is reviewed at BARC and submitted to the Board for review and approval. The ORSA is submitted to the PRA within 2 weeks of approval by the Board.

An interim ORSA or ORSA update would be prepared if there are any material changes in the Business or to the company's risk profile that could impact the solvency capital requirement over the remaining period of the plan and prior to the next full assessment being due. The interim ORSA would be provided to the Board for review and approval prior to submission to the regulator. Note this was done during 2018 in response after the acquisition of Ellipse.

B.4. INTERNAL CONTROL SYSTEM

B.4.1. DESCRIPTION OF THE INTERNAL CONTROL SYSTEM

The Management of the Company is responsible for establishing and maintaining adequate internal controls over Solvency II reporting. The Company's internal controls over Solvency II is a process, under the supervision of the Board, designed to provide reasonable assurance that the Standard Formula Solvency Capital Requirement (SCR) calculation is complete, accurate and is underpinned by an appropriate level of data governance.

The company's internal control over Solvency II reporting includes procedures that:

- Pertain to data inputs being complete, accurate and of appropriate quality to use in the SCR calculation:
- Provide reasonable assurance that the Solvency II reporting tool is producing expected results;
- Provide reasonable assurance regarding prevention or timely detection of errors & omissions that could have a material effect on the Solvency II reporting.

The internal control framework is embedded within the overall enterprise risk management framework and is outlined in the Internal Control Policy that is owned by the Chief Risk Officer and approved by the Risk Committee and Board. It is made up of a number of continuous processes and which are carried out by the Board members, Management, and all members of staff to provide reasonable assurance of:

- The effectiveness and efficiency of the operations;
- Reliability of financial and non-financial information;
- An adequate control of risks; and
- Compliance with regulation, legislation and the internal policies and procedures of the business.

In relation to information security management, AIG Life Limited has been ISO27001 certified since 2012 (initially at the 2005 version of the standard and at the 2013 and most recent version since 2015). In addition, the company achieved the Cyber Essentials Plus certification during 2018.

B.5. INTERNAL AUDIT FUNCTION

The Board, senior management, Internal Audit, other second line functions, business managers and all colleagues have a shared commitment to maintain and enhance the integrity of the Company's control environment. Within the context of the control framework, auditing is an independent risk assessment function established within the organisation to evaluate, test, and report on the adequacy and effectiveness of management's systems of internal control, providing third line of defence.

The purpose of these evaluations and tests is to:

- Assist the BARC in executing their oversight responsibilities and,
- Provide an independent assessment of the Company's system of internal control, through
 reviewing how effectively key risks are being managed, and assists management in the effective
 discharge of its responsibilities by carrying out independent appraisals and making
 recommendations for improvement.

The Internal Audit function is responsible for establishing, implementing and maintaining an effective and efficient audit programme, taking into account the Company's activities, system of governance and risk management processes. The Internal Audit function is led by the Head of Internal Audit.

There is an annual Audit Plan that is developed in conjunction with the AIG Life BARC, CRO and CCO. Progress updates and copies of all Audit Reports are provided to the AIG Life BARC quarterly and as each Audit is completed.

The Head of Internal Audit is responsible for developing and maintaining an efficient and effective programme of internal auditing through:

- Delivering a comprehensive, dynamic and globally-aligned audit programme for AIG Inc. and, more specifically, AIG Life;
- Evaluating the control framework with respect to the reliability, integrity and timeliness of financial information and statements and key non-financial data;
- Evaluating the processes and controls established to ensure compliance with corporate ethical standards, policies, plans, procedures and with applicable laws and regulations;
- Evaluating change activities such as significant projects and large scale business initiatives
 during the life or term of those projects and initiatives for the purpose of identifying possible
 unmitigated risks and highlighting other project management issues;
- Monitoring and evaluating the effectiveness of the Company's risk management processes;
- Reporting periodically on Internal Audit Group's purpose, authority, responsibility and performance relative to its plan and organisational objectives;
- Coordinating with risk management and other control functions to facilitate the implementation of an effective and efficient system of internal control;
- Supporting the assurance needs of the Board and the BARC by developing tailored planning, reporting and advice to meet local corporate governance and regulatory requirements; and
- Managing the regulators requirements and taking on the approved person's role in respect of the Company.

B.5.1. INDEPENDENCE

The Head of Internal Audit reports on the audit program, its status, and the condition of the control environment directly to the Board through the BARC. This reporting relationship which also includes

audit plans, financial budgets and staffing considerations is designed to ensure the ongoing independence of the internal audit function in order to provide for the objectivity of its findings, recommendations and opinions.

The Head of Internal Audit is authorised by the BARC to have full and complete access to any of the organisation's records, properties and personnel. The Head of Internal Audit is also authorized to designate members of the audit staff to have such full and complete access in the discharging of their responsibilities.

Consistent with generally accepted professional internal auditing standards relating to independence, objectivity and authority, internal auditors are not to engage in developing or installing procedures or preparing records, or in any other activity which would normally be the subject of audits. Internal auditors are not to have direct responsibility or any authority over any of the activities or operations that they review. Internal auditors will assist management in maintaining adequate and effective systems of controls through objective appraisals, recommendations and control consultations.

B.6. ACTUARIAL FUNCTION

The Actuarial function is led by the Chief Actuary. The Chief Actuary reports to the CFO, works closely with the Company's CEO and has a second reporting line to the Chief Finance Actuary of Life Insurance.

Under Solvency II, the Actuarial Function's responsibilities include the following tasks:

- Coordinating the calculation of technical provisions;
- Ensuring the appropriateness of the methodologies and underlying models used as well as the Assumptions made in the calculation of technical provisions;
- Assessing the sufficiency and quality of the data used in the calculation of technical provisions;
- Comparing best estimates against experience.

The Actuarial Function should also inform the Board of the reliability and adequacy of the calculation of technical provisions.

Technical provisions are calculated as part of regular quarterly Solvency II reporting.

In respect of the reliability and adequacy of the calculation of technical provisions, the Actuarial Function forms an opinion on whether the technical provisions are (in all material respects):

- Compliant with the requirements of the rules relating to technical provisions (Articles 76 to 84 of the Solvency II Directive) and the methodologies to calculate technical provisions (Articles 22 to 36 of the Delegated Acts);
- Sufficient on the best estimate assumptions to meet the liabilities;
- Reliably calculated in accordance with the methodology and assumptions.

In forming this opinion, consideration is given to the:

- Governance and control environment around the models;
- Appropriateness of assumptions and their relation to past experience;
- Expert judgments assumed in the models;
- Appropriateness of any management actions assumed in the models; and
- Quality of data used in the model.

The Actuarial Function contributes to the effective implementation of the undertaking's risk management system by performing the calculation of capital requirements required by Solvency II, as reported quarterly in the case of the Solvency Capital Requirement, and by performing the investigations required as part of the forward looking assessment of own risks. This includes an assessment of the significance with which the risk profile deviates from the assumptions underlying the Solvency Capital Requirement.

B.7. OUTSOURCING ARRANGEMENTS

AIG Life is committed to high standards of business conduct and the policies and guidelines in place define the way in which AIG Life wants to do business and the standards of conduct required. Where AIG Life entrusts a third party with undertaking core business activities on its behalf, AIG Life retains responsibility for such activities and requires that they be carried out in line with AIG Life's standards.

AIG Life has an Outsourcing Policy in place which provides definitions as to the type of arrangement that would be classified as an Outsourcing arrangement or a Service Provider. The Policy also provides guidance regarding the general principles to consider and the approach to due diligence and ongoing monitoring of performance. We have a Third Party Risk Management Standard which outlines the process for the necessary due diligence and oversight of key third party relationships.

As such AIG Life remains responsible for any activities that are outsourced and requires that robust governance arrangements are in place in relation to the selection and management and oversight of all outsourced arrangements.

AIG Life will only enter into an outsourced arrangement where there is an agreed sound business rationale for doing so and with a provider that is competent and financially sound, and has good relevant knowledge and experience of the service it is required to supply.

B.7.1. CRITICAL OUTSOURCE ARRANGEMENTS

There are a small number of service provider/outsourced functions that support the day-to-day business within AIG Life. All of the following arrangements are with firms operating within the UK jurisdiction. The key arrangements are listed below:

- Investment Management: Carry out investment management activity including the purchase and sale of assets following instruction from the Investment Committee and in line with the AIG Life investment mandate and investment strategy as approved by the AIG Life Board and on an instruction basis from members of the Investment Committee. The activity is currently managed within the AIG Group.
- Medical Screening: The provision of medical screening services related to underwriting requirements.
- Postal services/Document Imaging: Provide postal services and document scanning and imaging for AIG Life.
- Orphan customer support: Where it is identified that a policyholder no longer has an
 independent advisor available to them their details are provided to Future Proof (another
 independent advisor) who will contact them and offer their services for independent financial
 advice.
- Medical support: Access to a second opinion and medical advice for policyholders and members of staff.

Each arrangement has a relationship manager who is responsible for the day to day activities and relationship between AIG Life and the outsourced function although the overall responsibility remains with a member of the Senior Leadership Committee. Regular service review meetings are in place to review performance against agreed standards, complaints, risks, significant changes in processes or procedures, new developments that may impact on the services provided and particular concerns or changes in the outsourced operation. An annual review takes place looking at all elements of the arrangement.

B.8. ADEQUACY AND APPROPRIATENESS OF THE SYSTEM OF GOVERNANCE

AIG Life has a governance structure in place. The Board and the various sub-committees have clearly defined responsibilities and terms of reference approved by the delegating committee or Board. The members and attendees have specific experience and expertise, allowing them to provide appropriate coverage of the various Business and SM&CR functions.

The risk governance structure is integrated into the strategy development and business planning process. The ERM function carries out a comprehensive risk review of the business plan with the aim of ensuring that the strategic approach results in a risk profile that continues to be manageable and is aligned to the scale and potential return of its underwriting and operating activities. This also facilitates awareness of the risks that the Company faces, either inherently as part of its operations or as a result of its planned strategy, and allows management to take appropriate steps to ensure that those risks are kept at an appropriate level that allows the Company to progress its strategy. The Business Plan, ORSA together with ERM's assessment of it, are reviewed and assessed by the BARC before being put forward for final approval to the Board.

As with all functions there is a desire for AIG Life to continuously improve its risk, compliance and governance systems by ensuring that they are reviewed, evaluated, and recommendations are made to the Board regarding enhancing and developing the systems, including the outcomes from compliance monitoring programmes, root cause analysis from complaints, breaches and risk events. Changes in regulation and legislation are monitored and actions taken to implement the new requirements. Finally, AIG Life uses internal audits and external audits to provide independent evaluation of the company's system of governance. Recommendations from these audits are considered by the Senior Leadership Committee and implemented in a manner proportionate to the business' risks.

B.9. ANY OTHER MATERIAL INFORMATION

As at 31st December 2018, there was no other material information regarding AIG Life's System of Governance.



Solvency & Financial Condition Report 2018

C. Risk Profile

The Risk Profile section of the report captures the complexity of the overall risk status of the Company, taking into account all the material risks to which the Company is exposed. For each major risk grouping, this section provides a description of:

- Risk exposure;
- Measures used to assess the risk;
- Risk concentration;
- Risk mitigation; and
- Risk sensitivities

C. **RISK PROFILE**

AIG Life writes long term protection business providing individual and group life cover, critical illness and income protection products to its policyholders, through both the intermediary market and partnership distribution channel.

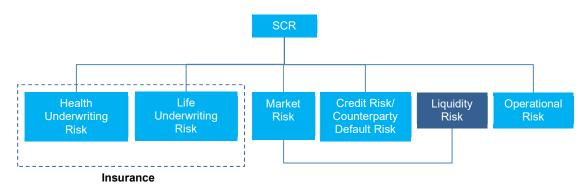
The Company believes that a strong, effective and embedded risk management framework is crucial to maintaining successful business operations and delivering sustainable, long-term profitability. The Company's goal is to achieve this through a risk culture and embodied by management at all levels through the governance structure and risk management processes.

AIG Life calculates its SCR using the Standard Formula. On an annual basis an assessment is carried out to review the appropriateness of AIG Life using the Standard Formula and the outcome of this is presented in a report for the BARC review and summarised in the latest ORSA. The conclusion for 2018 was that the standard formula was considered to be appropriate and to reflect the risk profile of the company.

Risk Profile, Measurement and Assessment

AIG Life's Risk Management Framework supports the identification, measurement, management, monitoring and reporting of the five major risk groupings the Company is exposed to, including:

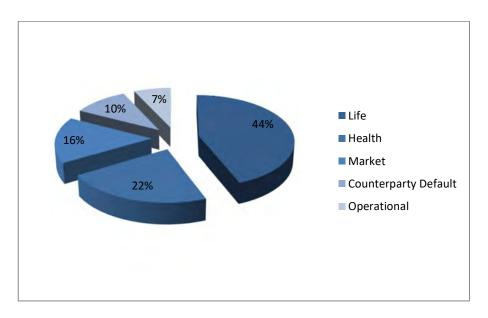
- Insurance risk (Underwriting Risk Life & Health);
- Market Risk:
- Credit Risk (Counterparty default);
- Liquidity Risk; and
- Operational Risk.



Liquidity risk is not a risk module in the Standard Formula but is considered under Solvency II Pillar 2 capital assessments. For AIG Life, liquidity risk is monitored and managed by Finance and reported to the Investment Committee where market risk is discussed.

AIG LIFE 2018 SOLVENCY CAPITAL REQUIREMENT BY MODULE

The Solvency Capital Requirement for AIG Life as at 31st December 2018 was analysed into the key components shown in the chart below. As can be seen in the chart below which shows SCR by Risk Module, Life and Health (Insurance) risks are the dominant risks of the solvency capital requirement with Life Risk accounting for 44% of the SCR at 31st December 2018 with Health Risk accounting for 22%.



Risk Sensitivities

AIG Life carries out various types of Stress and Scenario Testing (SST) in order to inform the Board about any changes in its risk appetite, to assist the management in efficient use of the Company's capital resources and to make recommendations to the Board regarding dividend payments. Various tests are conducted to identify the implications of a wide-range of risks within the Stress and Scenario Testing Framework. This ensures that potential adverse scenarios are considered and negative outcomes can be adequately mitigated either through controls implemented in advance or through timely remedial measures.

Stress and Scenario Testing (including Reverse Stress Testing) is a key risk management tool used within the Company. AIG Life also conducts reverse stress tests on an annual basis that examine the conditions that would render the Company business model unviable. The stress tests and specific parameters used are reviewed and approved by the Board prior to execution with the outcomes included in the ORSA report. The impact of the stress tests used during the 2018 ORSA process is provided under each risk type.

The details of various SSTs are as follows:

Types of SSTs	Risks covered	Timeline
Business Plan SST	All material risks over 1 year planning period	Performed annually
	All material risks over 3 years planning period	
Reverse Stress Testing (RST)	Solvency/Capital RSTs	Performed annually
	Reputational & Strategic RSTs	
Risk Specific SST	Interest rate risk	Performed quarterly
	Liquidity risk	Performed quarterly
	Spread risk	Performed quarterly
	Counterparty default risk	Performed quarterly

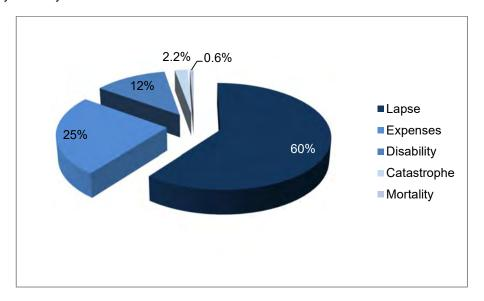
Types of SSTs	Risks covered	Timeline
Regulatory SST	PRA Life Insurance Data Requests	Performed on an ad hoc basis as requested by the PRA
	EIOPA	Performed every two years (even years)
Strategic planning SSTs	All Risks	Performed annually
Emerging Risks SSTs	All Risks	Performed annually

C.1. INSURANCE RISK (UNDERWRITING RISK)

Insurance Risk combines Life and Health risks which the Company is exposed to arising from its insurance underwriting operations and is broadly split and assessed between the sub risk categories of mortality, morbidity, and lapse and expense risk. Lapse risk is the material risk for AIG Life.

C.1.1. INSURANCE RISK EXPOSURE FOR AIG LIFE

As can be seen from the chart below, the most material of the Life & Health sub-risks for AIG Life is lapse risk which accounts for 60% of the combined Life and Health SCR. Expense risk is 25% and morbidity/disability is 12%.



1. LAPSE RISK

AIG Life is exposed to lapse risk which relates to policies being in-force for either longer or shorter than expected. It is also exposed to the potential of mass lapse risk where there is a one-off instantaneous shock lapse event.

There is a risk of there being high numbers of lapses during the early years of a policy before the acquisition costs are being recouped. Lower levels of lapses result in a more policies in-force and therefore higher claims and reinsurance premiums than expected. A mass lapse scenario would result in less in-force policies and lower claims but also lower profits than expected for those policies.

2. EXPENSE RISK

The Expense risk relates to how the company's expenses are attributed to policies and whether they are attributed appropriate to the acquisition costs, maintenance or claims period of the policy. The Expense risk is that expenses could be higher than planned due to inflationary pressures, lower volumes of business than expected, expense overruns or a change in the mix of business.

3. MORBIDITY/DISABILITY RISK

Morbidity/disability risk relates to the number and value of claims from terminal illness and income protection policies. It is similar to mortality risk in that a proportion of the risk is transferred to the reinsurers to mitigate the risk.

4. CATASTROPHE RISK

Catastrophe risk relates to a single event, or series of events of major magnitude usually over a short period (often 72 hours) that lead to a significant deviation in actual claims from the total expected claims.

5. MORTALITY RISK

On a gross of reinsurance basis, AIG Life is exposed to the risk that the actual claims experience is worse than that included within its assumptions i.e. that there are a higher number or value of death claims than predicted. Higher mortality experience could be due to a number of factors e.g. misestimations, concentration risk (either geographical or occupational), underwriting philosophy issues, pandemic risks. However, net mortality risk is low for AIG Life due to the level of reinsurance undertaken.

C.1.2. CHANGES IN INSURANCE RISK OVER THE REPORTING PERIOD

The SCR for Insurance risk has decreased over the year from £77,623k to £76,275k for Life and increased from £32,503k to £38,768k for Health risk. The increase in Health Risk SCR is driven from an increase in the Lapse Risk SCR where the biting scenario is Mass Lapse. An improvement in the morbidity basis which strengthened the profitability of the morbidity portfolio, increased the policies biting under the mass lapse stress. Furthermore, the acquisition of Group business did not materially change the mortality or morbidity risk profile.

C.1.3. MEASURES USED TO MITIGATE INSURANCE RISKS

There are a number of ways that insurance risk is mitigated by AIG Life including the following:

- Reinsurance is used as the key mitigant to reduce the exposure to mortality, morbidity and lapse risks.
- Monitor and limit exposure to claims concentration risk within the Group insurance business.
- Regular underwriting philosophy reviews to ensure that only appropriate mortality and morbidity risks are accepted by the business and are priced appropriately.
- Performance monitoring to review actual versus expected results
- Auditing of underwriting decisions to ensure the underwriting philosophy is being maintained and produces decisions which are consistent
- Experience analysis conducted regularly for mortality, morbidity and lapse risk
- Expenses are reviewed regularly against budget
- Product development and pricing takes account of the various risk factors associated to ensure appropriate customer outcomes
- Regular product reviews analyse the performance of the product and identify areas of improvement.

C.1.4. INSURANCE RISK MITIGATION TECHNIQUES

AIG Life manages insurance risks primarily by the use of reinsurance. In 2018, AIG Life had reinsurance arrangements to mitigate mortality, morbidity, lapse and catastrophe risks with seven different reinsurers, thus also reducing the concentration risk with any one reinsurer. Reinsurance is typically based on a quota share with maximum retention limits per life and is spread across the different reinsurers depending upon the type of cover.

Regular monitoring of individual and scheme underwriting decisions is carried out through checking and audits internally and the reinsurers undertaking case audits at least on an annual basis. Results are reviewed and fed back to underwriters where appropriate. Various workshops are held with reinsurers to consider enhancements to products through improved underwriting rules, post issue sampling and the pricing of the associated risks being taken.

Risk Category	Type of risk	Risk mitigation techniques
	Pricing guidelines	AIG Life seeks to manage pricing risk through the setting and review of pricing guidelines relevant to each product type and the application of a strict hierarchy of underwriting authorities to ensure that policies are underwritten with management oversight.
Premium Risk - Failure of pricing	Purchase of reinsurance	The Company mitigates exposure to pricing risk through the purchase of reinsurance.
	Review of large transactions	Large transactions are referred to the Senior Underwriters and in some cases to the specific Reinsurer to confirm the risk is assessed appropriately, and as required to the Pricing team to ensure it is priced appropriately, before the Company becomes committed.
Premium Risk - Ineffective strategy /	Review of business plans and new products	The Company seeks to manage this risk through the use of processes and procedures over the production, review and analysis of annual business plans and the introduction of new products for each line of business, prior to approval and execution.
Failure of product	Assessment of key projects and strategic investments	The Company also has processes in place for the identification, assessment and approval of key projects and strategic investments.
Assumption Risk - Adverse reserve development	Monitoring of mortality, morbidity, lapse and expenses experience	AIG Life seeks to manage this risk through monitoring of actual claims experience, lapse activity and expenses compared to the assumptions in place. Specific governance committees are in place to review findings, and where appropriate, take remedial actions.

C.1.5. MONITORING THE EFFECTIVENESS OF INSURANCE RISK MITIGATION **TECHNIQUES**

There is regular monitoring of the effectiveness of the various risk mitigation actions provided above at the various governance committees. Underwriting performance is monitored via the underwriting audits carried out both internally and by the reinsurers. Reinsurance activity is monitored and managed via the Reinsurance Steering Committee and a review of reinsurer effectiveness is performed annually. The monthly Senior Leadership Team reviews business performance including underwriting activity and results, general business performance and project benefit realisation. The Risk and Capital Committee also actively monitors the continued effectiveness of the above risk mitigation techniques through processes and deliverables including the Risk Register, Risk Appetite Framework, Stress and Scenario Testing and Key Risk Indicator reporting. The outputs of these risk processes are fundamental to the delivery of the Own Risk and Solvency Assessment (ORSA) and, any interim updates that are required if the risk profile materially changes.

C.1.6. STRESS SENSITIVITIES FOR INSURANCE RISK

A number of stress and scenario tests are undertaken covering the different sub risks under insurance risk. The impact of each test on the company's required capital resources is assessed as specified in the 2018 ORSA over the planning period.

Lapse risk: This is the most material component of AIG Life's SCR calculated using the standard formula approach. A twisted lapse scenario test where lapse rates are higher at earlier durations and lower at later durations was performed as this is the lapse scenario that is most detrimental to capital resources. The outcome revealed an increase of 4% in capital requirements in 2021.

Mortality and Morbidity risk: AIG Life considered an increase in claims and the impact that would have on the capital resources required. The company is well protected from this risk due to use of reinsurance.

Expense risk: A 20% increase in the expense base was used as a stress for expense risk and whilst the SCR ratio decreased the company remained within current risk appetite limits with no capital injection required over the planning period.

C.2. MARKET RISK

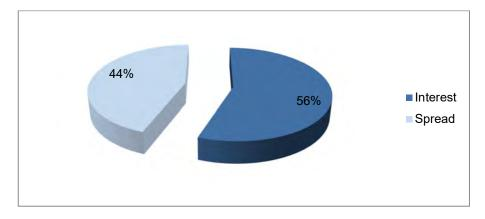
Market risk is the risk that the Company is adversely affected by movements in the fair value of its liabilities and financial assets arising from market movements, for example due to credit spreads, interest rates and foreign exchange rates or other price risks. AIG Life is exposed to Market Risk on both the asset and the liability sides of its balance sheet. Market risk accounted for 16% of the SCR for AIG Life as at 31st December 2018. The sub risks associated with Market risk are shown below:



C.2.1. MARKET RISK EXPOSURE

AIG Life has no material exposure to currency risk, property or equities. As shown in the below chart, the most material element of SCR market risk for AIG Life is interest rate risk making up 56% of the total market risk. The remaining element of market risk is spread risk at 44% associated with the investment assets held as at December 2018. There is no exposure to concentration risk.

Investment assets are held in low risk and highly-liquid bonds, principally UK government bonds and corporate bonds. For liquidity purposes a proportion of assets are also held in a short-term liquidity fund.



C.2.2. MARKET RISK AND CHANGES OVER THE REPORTING PERIOD

Market risk is driven by risks inherent within the Company's assets and liabilities portfolio. During the reporting period the market risk SCR has increased from £12,363k to £27,951k. The increase is primarily driven by a change in the strategic asset allocation (SAA) which included a larger allocation to corporate bond holdings. Additionally, the average duration between the assets and liabilities of the Company have increased due to the SAA. These changes were implemented to rebalance the portfolio following a tactical switch into gilts in 2016.

C.2.3. MARKET RISK CONCENTRATION

AIG Life has no exposure to market risk concentration due to the use of UK government bonds and limits within the investment mandate which strictly limits exposure to the type of assets held.

C.2.4. MARKET RISK MITIGATION TECHNIQUES

AIG Life manages its market risk primarily through the Investment Committee which monitors and manages the impacts of external economic factors, AIG Life's investment portfolio and the company's

liquidity position and forecasts. The investment portfolio is managed with respect to the market risk profile of its liabilities in order to minimise the impact on its solvency position due to adverse market movements. Risk mitigation of market risk is executed through the combined use of investment limits, guidelines and principles detailed below.

- AIG Life monitors market risk via reviewing the regular management information at the AIG Life Investment Committee which meets at least monthly and oversees the investment activity within the Investment mandate and investment strategy as approved by the Board.
- The investment managers provide a monthly overview of the economic markets and performance of the assets held.
- Where possible, assets of a similar duration to the liabilities are held to mitigate interest rate risk
- Stress and scenario testing is carried out as part of the ORSA process.

C.2.5. RISK MITIGATION AND THE PRUDENT PERSON PRINCIPLE

The Company's investment management policy ensures its continued compliance with the Prudent Person Principle (PPP) as laid down in Article 132 of the Directive 2009/138/EC. Through execution of permissible asset classes and investment limits, the Company is able to ensure that it:

- Only invests in those assets whose risks it can properly identify, measure, monitor, control and report.
- Invests in assets in such a manner that ensures the security, quality, liquidity and profitability of the asset portfolio.
- Invests assets held in a manner appropriate to the nature and duration of the insurance liabilities and in the best interest of policyholders and beneficiaries.
- 4. Uses derivatives for risk management and to facilitate efficient portfolio management.
- Keeps to prudent levels the investment in assets which are not admitted to trading on a regulated market.
- 6. Properly diversifies its investments so that it can avoid excessive reliance on any particular asset, issuer or group of undertakings, or geographical area and excessive accumulation of risk in the portfolio as a whole.
- 7. Does not expose itself to excessive risk concentration that arises from investments in assets issued by the same issuer or by issuers belonging to the same group.

As detailed in the Investment Performance section above, the Company's investment management framework sets out its processes and procedures to manage its investment portfolio. This includes the investment strategy which is approved by the Board and implemented via the investment managers.

Assets categories that are included in the investment mandate are those that are suitable for the nature, term and currency of the Company's liabilities profile and for which the investment manager could assess, monitor and control risks. The Company does not invest in any asset category that is not included in the Investment mandate.

Tactical deviations from the limits imposed by the mandate to maximise investment returns are only permitted on prior approval by the Directors and are limited to changes in allocation of asset categories covered by the mandate. The investment strategy implemented by the investment manager sets out limits in order to avoid concentration of risks in a particular sector, issuer, currency, credit rating or country.

C.2.6. PROCESS FOR MONITORING THE EFFECTIVENESS OF MARKET RISK MITIGATION TECHNIQUES

The scope and magnitude of the Company's market risk exposures is managed under a robust framework that contains documented risk-taking authorities, defined risk limits and minimum standards for managing market risk in a manner consistent with the Company's Risk Appetite.

The AIG Life Board, either as a whole or through its committees, oversees market risk, and

- Approves annually the Company's Risk Appetite Framework and the specific Market Risk limits and minimum standards which reflect the Board approved investment mandate;
- Receives reports on the investment performance and breakdown of assets; and
- Receives reports on the adherence to AIG Life's Market Risk policy.

The AIG Life Board discharges its responsibility for oversight of the Risk Policies and Procedures through the Risk and Capital Committee and BARC. The Risk and Capital Committee is chaired by the CRO and the BARC by one of the Independent Non-Executive Directors.

The Investment Committee is chaired by the Company's CFO; the primary purpose of the Investment Committee is to monitor and manage the Market Risk profile of the Company against the Board approved Investment Strategy and mandate. The Investment Committee regularly reviews the latest market risk developments and requests more detailed market information when needed.

C.2.7. RISK SENSITIVITIES FOR MARKET RISK

During 2018, AIG Life performed regular stress testing of interest rates to assess the impact on the AIG Life solvency position. This ensured that the Company maintained sufficient solvency capital to withstand shocks within the market.

During the ORSA process, several market risk scenarios were considered including a severe yield curve scenario which represented a more onerous scenario than the 1 in 200 level events considered in setting the SCR. The reduction in yields allowed for negative interest rates and produced an outcome showing a significant reduction in net assets. However, the modelled scenario did not allow for any management actions in response to the stress – in particular, any pricing activity in this low yield environment, de-risking of the asset portfolio and the purchase of derivatives to hedge against downward interest rate movements. The analysis undergone for the ORSA outlined a viable suite of actions, along with an early warning indicator methodology that provides comfort such a scenario can be addressed appropriately.

C.3. CREDIT RISK

Credit Risk (Counterparty Default Risk) is defined as the change in the value of assets and liabilities caused by unexpected default or deterioration in the credit standing of independent counterparties and debtors. At 31st December 2018, credit risk or counterparty default risk was 10% of the SCR.

C.3.1. CREDIT RISK EXPOSURE FOR AIG LIFE

The scope of credit risk exposures for AIG Life currently includes the following business activities:

- Unexpected Credit Loss as a result of Intermediary failures: the provision of up-front commission as standard to intermediaries on an indemnity basis where the commission will be clawed back if the policy lapses within the first 2 or 4 years (known as the 'earning period'). This is a specific feature of the way the UK protection market developed and all providers offer this facility.
- Reinsurance arrangements: AIG Life makes significant use of reinsurance contracts. The credit risk relates to the failure of the reinsurance companies and hence the inability to recover claims and associated expenses. AIG Life limits the levels of exposure to any one individual reinsurer in line with both AIG Group limits and local AIG Life limits as stated in the AIG Life Counterparty Default Risk Policy.
- Suppliers: where payment is made in advance of the receipt of the goods or services in the normal course of running the business. AIG Life usually pays suppliers after goods and services have been received and the risk of material default due to supplier failure is deemed very low.
- Policyholder debtors: all policyholders are individual consumers and pay monthly premiums by direct debit; the risk of material default is therefore very low.

These risks are managed by two sub-committees within AIG Life. Reinsurer default falls within the remit of the Reinsurance Steering Committee (RSC) chaired by the CFO. Credit risk related to intermediaries is monitored and managed by the Intermediary Risk Review Forum (IRRF) and is chaired by the CFO.

C.3.2. CREDIT RISKS AND CHANGES OVER THE REPORTING PERIOD

Credit risk comprises circa 10% of the Company's SCR as at 2018. The SCR has increased from £12,516k at Q4 2017 to £17,985k at Q4 2018. The increase in reinsurance exposure is due to the growth in the inforce portfolio caused an underlying growth in Counterparty Default Risk SCR.

C.3.3. MEASURES USED TO ASSESS CREDIT RISK

To assess the credit risk associated with the reinsurers, the firms are assessed both locally by AIG Life and at a global level by the parent company. AIG Life monitors the Solvency II Credit Quality Step (CQS) of each reinsurer; the scores can have values from 0 to 6, with 0 being the CQS given to the most creditworthy (AAA rated entities). The CQS of a reinsurer is based on credit ratings from the credit rating agencies. All of the reinsurers that AIG Life works with have scores of 2 or less. The RSC monitors any changes in reinsurer's credit ratings together with concentration exposure.

At Group level, the Reinsurance Credit Department conducts the following principal control activities to assess Credit Risk associated with them globally:

- Periodic detailed assessments of the financial strength and condition of current and potential reinsurers, both foreign and domestic.
- Monitoring the financial condition of reinsurers as well as the total reinsurance recoverable and set limits with regard to the amount and type or exposure the Company is willing to take with reinsurers.
- Reviews the nature of the risks ceded and the need.

AIG Life is also exposed to credit risk from the commission paid to intermediaries in advance of the earnings period. As a result there are a number of factors that are assessed prior to and once an agency is agreed with a firm:

- Due diligence on the intermediary firm being undertaken prior to an agency being given to sell AIG Life products.
- Monitoring of any debts associated with the agency and escalation if debts are not settled in a timely manner using standard industry process i.e. the use of the Elixir system.
- Regular reviews of firms and the associated key risk indicators leading to direct actions agreed with firms to reduce potential debt.

C.3.4. CREDIT RISK CONCENTRATION

Credit Risk concentration is associated with any single exposure or group of exposures with the potential to produce large losses to threaten the Company's core operations. It may arise either in the form of single name concentration or industry concentration.

AIG Life's most material Credit Risk concentration relates to exposure caused by reinsurance arrangements (reinsurance recoverables and receivables). There is relatively low concentration risk in relation to intermediary credit risk.

C.3.5. CREDIT RISK MITIGATION TECHNIQUES

AIG Life has established an effective Credit Risk management framework that includes guidelines and processes to govern day-to-day credit risk-taking activities. The Chief Finance Officer and the Senior Leadership Team are primarily responsible for implementing and maintaining a risk management framework consistent with the AIG Life Counterparty Default Risk Policy.

The Company monitors and controls its Credit Risk through the RSC and IRRF. To minimize the level of Credit Risk in some circumstances, the Company may require personal or third-party guarantees, or specific arrangements through the individual reinsurance treaties. AIG Life also identifies its aggregate credit exposures to its underlying counterparty risks.

Credit risks are managed and controlled through techniques listed below:

- Aggregating the Company's credit exposure data by counterparty, regularly reporting and reviewing risk concentrations against risk appetite limits at the RSC and the IRRF;
- Reviewing the outcome of Reinsurance tenders and approving the concentration risk associated with the outcome:
- Overseeing the submission of individual transactions which result in high value commission payments and credit exposures to the Company;
- Overseeing the Watch List process within the Company portfolios; and
- Monitoring reinsurers credit ratings against risk appetite limits

C.3.6. PROCESS FOR MONITORING THE EFFECTIVENESS' OF CREDIT RISK MITIGATION TECHNIQUES

Both the RSC and IRRF to monitor, manage and report the credit risks within the Company. The RSC meets each month and the IRRF meets at least quarterly. The committees adhere to their terms of reference with respect to their membership, chair, the frequency of meetings, and record keeping. Reviews of the terms of reference take place on at least an annual basis.

For reinsurance exposure, AIG Life monitors the Solvency II CQS of each reinsurer and compares the exposure, expressed as a percentage of total exposure, to internal limits in order to control the concentration risk. In addition, the Risk Appetite includes an assessment of the impact of the default of AIG Life's largest reinsurance counterparty and this is monitored guarterly by the BARC.

Intermediary default credit risk is monitored at the IRRF where various key risk indicators are monitored and reported, together with an update on specific actions being taken with the respective firms that are

of concern. Updates are also provided regarding those firms that have had agencies cancelled due to credit risk concerns or where debts have occurred and credit control activity is being progressed.

C.3.7. STRESS TEST SENSITIVITIES FOR CREDIT RISK

Reinsurer default: AIG Life uses reinsurance arrangements to mitigate mortality, morbidity, lapse and catastrophe risk. A scenario involving the default of the Company's largest reinsurer resulting in an alternative reinsurance arrangement at 10% higher reinsurance rates was analysed. It is shown that the own funds would reduce however the company would remain within risk appetite. The risk of a reinsurer defaulting on their arrangement is however considered to be extremely low. AIG Life spreads the risk over seven different reinsurers and in Solvency II terms each has a CQS of 2 or less.

Intermediary default: The risk of intermediaries suffering business failure and being unable to repay commission due from lapsed or cancelled policies. An increase in the level of default commission was assessed as part of a combined scenario test within the ORSA.

C.4. LIQUIDITY RISK

Liquidity refers to the ability to generate sufficient cash resources to meet the Company's payment obligations. It is defined as unencumbered cash and assets that can be monetized in a short period of time at a reasonable cost in both normal and stressed market conditions.

Liquidity risk is defined as the risk that the Company's financial condition will be adversely affected by the inability or perceived inability to meet its short-term cash or other financial obligations. The failure to appropriately manage liquidity risk can result in reduced operating flexibility, increased costs, and reputational harm.

For AIG Life the risk is that it will have insufficient liquid funds to support new business via the payment of commission to intermediaries and other business expenses. This risk will reduce over time as the company matures and grows as the proportion of existing business becomes larger compared to new business levels.

As mentioned at the start of the Risk Profile section, liquidity risk is not assessed within the Standard Formula. Therefore, no equivalent liquidity risk sub-module under Standard Formula is disclosed.

C.4.1. MEASURES USED TO ASSESS LIQUIDITY RISK

Liquidity is assessed and monitored on a monthly basis by the Finance function and the Senior Leadership team and is reviewed in detail at the Investment Committee quarterly. The liquidity risk framework involves monitoring long-term cash flow forecasts under normal, stressed and scenario specific conditions against a system of risk appetite metrics. These measures include minimum acceptable liquidity amounts, ratio of liquidity sources against cash outflows and assessment of the viability of contingent funds.

C.4.2. LIQUIDITY RISK MITIGATION TECHNIQUES AND THE PROCESSES FOR MONITORING THE EFFECTIVENESS OF THESE TECHNIQUES

AIG Life has a Liquidity Risk Policy which outlines the principles and guidelines for the company to adhere to. The purpose of the framework is to establish minimum liquidity requirements that protect the Company's long-term viability and ability to fund its ongoing business and meet short-term financial obligations in a timely manner in both normal and stressed conditions.

Liquidity risk is managed by Finance with monthly reporting to the Investment Committee. Liquidity risk is mitigated through investment in predominately liquid financial assets and constant monitoring of expected asset and liability maturities.

The AIG Liquidity Management Policy prescribes procedures to maintain sufficient liquidity to meet the obligations as they become due and the Company complies with this policy. The AIG Life risk appetite is set to maintain defined target liquid asset levels under both baseline and stressed conditions.

C.4.3. STRESS SENSITIVITIES FOR LIQUIDITY RISK

AIG Life undertakes liquidity stress testing on a forward looking basis over the planning period, in order to identify any future liquidity needs. This includes a range of sensitivities, such as to the level of new business assumed and the future use of coinsurance. The ORSA process also includes additional testing to assess the viability of alternative liquidity sources in certain stress scenarios.

C.4.4. EXPECTED PROFIT IN FUTURE PREMIUMS (EPIFP)

The Solvency II Delegated Acts (Article 260 numbers 2-4) define EPIFP as:

The expected profit included in future premiums shall be calculated as the difference between the
technical provisions without a risk margin and a calculation of the technical provisions without a risk
margin under the assumption that the premiums relating to existing insurance and reinsurance
contracts that are expected to be received in the future are not received for any reason other than

the insured event having occurred, regardless of the legal or contractual rights of the policyholder to discontinue the policy.

- 2. The calculation of the expected profit included in future premiums shall be carried out separately for the homogeneous risk groups used in the calculation of the technical provisions, provided that the insurance and reinsurance obligations are also homogeneous in relation to the expected profit included in future premiums.
- Loss-making policies may only be offset against profit-making policies within a homogeneous risk group.

As a mono-line protection provider, the majority of AIG Life's policies currently do not carry a surrender value, so the technical provisions in the case of the cessation of all future premiums would be negligible and the EPIFP is equal to the technical provisions without a risk margin offset by the commission we expect to claw back.

The EPIFP as calculated in accordance with Article 260(2) for 2018 is £166.8m.

C.5. **OPERATIONAL RISK**

Operational risk is defined as the risk of loss, or other adverse consequences, resulting from inadequate or failed internal processes, people, systems or external events.

Operational risks can have many impacts, including but not limited to unexpected economic losses or gains, reputational harm due to negative publicity, regulatory action from supervisory agencies, operational and business disruptions and damage to customer relationships.

C.5.1. **OPERATIONAL RISK EXPOSURE FOR AIG LIFE**

We identify ten major sources of operational risk which are described below:

Operational Risk Components	Description
Execution, Delivery and Process Management	Losses from failed transaction processing or process management. It includes the inability to deliver and execute according to budget and/or strategic plan due to shortage of staff or supplies and risk of losses related to inadequately designed or implemented governance bodies, policies, guidance, processes and decision-rights. Model Process & Governance The risk that model governance (as defined in the Model Governance Policy) is not complied with and/ or that models are badly implemented or their information misunderstood or misused. This includes data quality issues as well as data errors.
Clients, Products and Business Practices	This risk refers to losses arising from an intentional, unintentional or negligent failure to meet an obligation to specific clients (including fiduciary and suitability requirements), or from the nature or design of a product. Legal risk Legal risk refers to the possibility that lawsuits, contracts that turn out to be unenforceable or breaches to contracts disrupt or adversely affect the operation or condition of AIG Life.
Compliance Risk	Compliance risks are defined by the cause and the consequences of their occurrence. Cause is the failure to fully comply with laws, regulations, internal rules and standards applicable to AIG Life. Consequences can be of a financial nature (administrative sanctions; damages), of a commercial nature (withdrawal of licence; limitation thereto) or of a reputational nature. They can also be of a criminal nature, in which case directors and/or officers can be prosecuted together with their company.
Fraud	Fraud risk arises from misconduct or abuse, using deception as principal modus operandi, for enrichment or benefit of the perpetrator, or AIG Life, or of a third party. Internal Fraud Losses (direct or indirect) due to acts of a type intended to defraud, misappropriate property or circumvent regulations, the law or company policy, which involves at least one internal party. External Fraud Losses (direct or indirect) due to acts of a type intended to defraud, misappropriate property or circumvent the law, by a third party without the assistance of an internal party.

Operational Risk Components	Description
Employment Practices and Workplace Safety	Losses arising from acts inconsistent with employment, health or safety laws, or agreements, from payment of personal injury claims, or from diversity/discrimination events.
Business Disruption and Systems Failure	This risk refers to losses arising from disruptions of infrastructure or system failures or unavailability of human capital due to the inexistence of business continuity plans or the inappropriate implementation of such plans. Note that losses due to not having suitable IT strategy should be covered under strategic risks.
Systems : amars	IT-Security
	Losses due to the intentional misuse of IT applications, e.g. through misappropriation of system access.
Damage to Physical Assets	Losses arising from loss or damage to assets (physical or people) from natural disaster or other events such as malicious damage (i.e. acts of malice, spite, terrorism or the like, with no profit intention).
Model Adequacy	Model Adequacy Risk refers to the risk of losses resulting from inadequately designed models or models that are not fit for purpose.
Outsourcing Risk	Risk of loss due to the reliance on controls of the outsourcer over major processes, key operations, functions and knowledge that are critical to the business undertaking. Moreover it includes the risk of needing to bring back inhouse the key operations and not having the capacity.
Intangible Asset Risks	Intangible asset risk is the risk of loss, or of adverse change in the value of intangible assets (such as rights to service properties or software platforms) to a change in expected future benefits to be gained from the intangible assets.

C.5.2. OPERATIONAL RISK AND CHANGES OVER THE REPORTING PERIOD

The Company calculates its SCR using the Standard Formula. The Operational Risk SCR of the Company is driven by the level of earned premiums. Operational Risk comprises 7% of the Company's SCR. As the company grows in size, the Operational Risk SCR will also increase (as has been the case over the last year).

C.5.3. MEASURES USED TO ASSESS OPERATIONAL RISK

The Company monitors various components of its operational risks using the following measures:

Operational Risk Component	Description	Metrics
Execution, Delivery & Process Management	Risk of process errors as a result of migration and other transformation projects	 Credible MI on SLA management Risk Events Complaints

Operational Risk Component	Description	Metrics
Clients, Products & Business Practices	Risk of inadequate management of Conduct Risk - Conduct risk Management Information (including complaints, ombudsman actions, claims and new business SLA measurement, product development, post-implementation reviews). Program execution risk, as a result of change fatigue	Risk EventsOperational MI
	The risk of inadequate management of operational risk of services provided by third parties including broker facility management	Risk rating of third parties Number of Audits and Findings
Internal Fraud	Risks associated with acts intended to defraud, misappropriate property or circumvent regulations, the law or company policy which involves at least one internal party.	Risk Events
External Fraud	Cyber-attack risk, either through information theft or denial of service (DoS)	Risk EventsResults of Vulnerability Testing
Employment Practices & Workplace Safety	Risk of not attracting, retaining and developing key staff to achieve business plan	Staff turnover, staff surveys and exit interviews Risk Events
Business Disruption & Systems Failure	Business Continuity risk	Business continuity plan status and testing results System incident reviews
Damage to Physical Assets	The damage or unavailability of physical assets (e.g. offices, laptops, archives, key staff members) as a result of a natural disaster or other traumatic event can affect company's operation.	Risk Events

C.5.4. OPERATIONAL RISK MITIGATION TECHNIQUES

AIG Life's Risk Management Framework facilitates the identification, assessment, monitoring, and measurement of operational risk and promotes a culture where each employee has responsibility for managing operational risk. There is a robust internal controls system in place across all functions and sample audits are undertaken. System controls are in place and the company is certified under ISO27001. Controls are reviewed regularly with reporting to the BARC. Internal Audit undertakes reviews to assess the internal control framework and whether it is operating effectively.

C.5.5. PROCESS FOR MONITORING THE EFFECTIVENESS OF OPERATIONAL RISK MITIGATION TECHNIQUES

AIG Life has a fully embedded risk management framework. Quarterly risk reviews are carried out between the functional Heads and Enterprise Risk Management (ERM) to review risks and identify and asses any new and emerging risks for the area/company. Controls are regularly reviewed and improvements implemented as appropriate.

The Risk Event reporting process for the Company is well established and ERM supports the business in the logging and the rectification processes.

A monthly report is presented at the AIG Life Senior Leadership Team meeting and more detailed analysis including root cause analysis is provided to the quarterly BARC committees.

Quarterly Risk and Control self-assessments are completed by each Function head with a summary reported to the quarterly Risk and Capital Committee.

C.5.6. STRESS SENSITIVITIES FOR OPERATIONAL RISK

Stress testing for operational risk is undertaken for the ORSA using a range of management derived scenarios. In 2018 the scenarios assessed included a substantial system failure and a loss of sensitive data, as well as other scenarios motivated by political uncertainty and strategic risk. The impact was highly dependent on the nature of the stress and was assessed with consideration of potential management actions. The results did not cause AIG Life to consider that any of its residual operational risks were outside of appetite.

C.6. OTHER MATERIAL RISKS

There are no other risks that are material to the Company for the year ending 31 December 2018.



Solvency & Financial Condition Report 2018

D. Valuation forSolvency Purposes

The 'Valuation for Solvency Purposes' section of the report describes the valuation of assets, technical provisions and other liabilities from an IFRS basis to a Solvency basis. The section also outlines the approach and methodology underlying the valuation.

Key elements of the section include:

- Assets;
- Technical Provisions (TPs);
- Other Liabilities; and
- Any other information

D. VALUATION FOR SOLVENCY PURPOSES

In accordance with Article 75 of the Solvency II Directive, the Company's assets and liabilities are fair valued based on principles of an arm length transaction between knowledgeable willing parties.

D.1. ASSETS

The 'Assets' subsection of the report aims to provide information regarding the valuation of assets held by the Company under the Solvency II regime, including information on the basis, methods and assumptions utilised.

AIG Life holds a mixture of UK gilts, supranational bonds and corporate bonds. These asset classes are traded in deep and liquid markets and have been in high demand throughout 2018.

The assets table below shows the Solvency II Balance Sheet line items, their corresponding UK GAAP values, and the Solvency II adjustments and reclassifications applied.

Assets - Solvency II Balance Sheet	Notes	UK GAAP	Solvency II Adjustment	Solvency II Valuation
		£ '000	£ '000	£ '000
Goodwill	7	33,874	- 33,874	
Deferred acquisition costs	6	182,988	- 182,988	5
Intangible assets	11	23,659	- 23,659	- /-
Deferred tax assets	5		22,110	22,110
Pension benefit surplus				- 4
Property, plant & equipment held for own use	4	291	- 291	
Investments (other than assets held for index-linked and unit-linked contracts)	- 1	203,499	31	203,530
Loans and mortgages		-		-
Reinsurance recoverables	8	510,778	163,816	674,593
Insurance & intermediaries receivables	9	20,018	- 20,018	-
Reinsurance receivables	12	26,693	- 26,693	· ·
Receivables (trade, not insurance)	2	95,190		95,190
Cash and cash equivalents	3	- 764	2,039	1,275
Any other assets, not elsewhere shown	10	1,518	- 28	1,490
Total Assets		1,097,743	- 99,555	998,188

1. INVESTMENTS (OTHER THAN ASSETS HELD FOR INDEX-LINKED AND UNIT-LINKED CONTRACTS)

Investments are measured and carried at fair value. The valuation difference between UK GAAP and Solvency II relates to the reclassification of cash at the custodian into Cash and Cash Equivalents on the Solvency II Balance Sheet.

2. RECEIVABLES (TRADE, NOT INSURANCE)

The receivables (trade, not insurance balances) relate to prepayments and other receivables which are due within one year, hence the carrying values are taken to approximate fair values under Solvency II.

Trade receivables solely comprise of amounts due within 12 months. The fair value of receivables which are past-due does not differ materially from their amortised cost and are therefore considered to be held at fair value.

3. CASH AND CASH EQUIVALENTS

Cash and cash equivalents comprises cash on hand and demand deposits with banks together with short-term highly liquid investments that are readily convertible into known amounts of cash and that are not subject to a significant risk of a change in value. Such investments are classified as cash equivalents where they have maturity dates of three months or less from the date of acquisition.

Cash and cash equivalents are considered to be held at fair value under UK GAAP. The difference of between UK GAAP and Solvency II relates to the reclassification of the bank account balance and cash held by the custodian, as stated in note 1 above.

4. PROPERTY, PLANT & EQUIPMENT HELD FOR OWN USE

Under UK GAAP, plant and equipment are stated at cost less accumulated depreciation. For Solvency II purposes (Market Consistent Balance Sheet) property, plant and equipment is valued at nil because the UK GAAP valuation of cost less depreciation is not permissible under Solvency II rules.

5. DEFERRED TAX

The Solvency II measurement principles for deferred taxes are consistent with the financial statements (IAS 12). Deferred tax asset or liability is therefore calculated based on the temporary difference between Solvency II values and the tax values.

Deferred tax comprises the amounts of income taxes recoverable in future periods (AIG Life uses a planning period of 7 years in this context) in respect of:

- Deductible temporary differences.
- The carry forward of unused tax losses.
- The carry forward of unused tax credits.

Deferred taxes in respect of deductible temporary differences are valued on the basis of the difference between:

- The values ascribed to assets and liabilities recognised and valued in accordance with Solvency
- The values ascribed to assets and liabilities as recognised and valued for tax purposes.

Deferred tax asset or liability is calculated by jurisdiction such that applicable national tax rates are used for these calculations. The deferred tax assets and liabilities are only netted off if the counterparty is the same tax authority and there is an ability to settle net. Deferred tax assets are further tested for recoverability from brought-forward losses or expected future taxable profits of the company. There is no expiry date on the deferred tax asset held.

6. DEFERRED ACQUISITION COST

Deferred acquisition costs are defined as acquisition costs relating to contracts in force at the balance sheet date which are carried forward from one reporting period to subsequent reporting periods, relating to the unexpired periods of risks.

These are permitted assets under UK GAAP subject to impairment testing and are deferred when it is probable that they will be recovered.

In accordance with Article 12 of the Solvency II Delegated Acts, deferred acquisition costs are valued at nil for Solvency II purposes since these cannot be sold separately and no quoted active market exists for the same or similar assets.

7. GOODWILL

Goodwill is defined as the difference between the purchase price of an acquired company, and the fair value of all identifiable tangible and intangible assets purchased in the acquisition and the liabilities assumed in the process. These are permitted assets under UK GAAP.

In accordance with Article 12 of the Solvency II Delegated Acts, Goodwill is valued at nil for Solvency II purposes since these cannot be sold separately and no quoted active market exists for the same or similar assets.

8. REINSURANCE RECOVERABLES

Reinsurance recoverables are calculated as the expected present value of future reinsurance cashflows, comprising reinsurance premium outflows and the inflow for the reinsurer's share of future claim payments. As for the gross BEL calculation, assumptions on decrements, yields and lapse rates are made. At 2018 year-end, the recoverables total £674.6m.

9. INSURANCE AND INTERMEDIARY RECEIVABLES

Under UK GAAP, This represents debtor balances which are past due. Insurance and intermediary balances that are not past due are future cash flows and hence are reclassified to Solvency II Technical Provisions.

The fair value of receivables which are past-due does not differ materially from their amortised cost and are therefore considered to be held at fair value.

10. OTHER ASSETS, NOT SHOWN ELSEWHERE

Under UK GAAP, this consists of accrued interest on short term investments and prepayments for rent and IT equipment. The accrued interest is reclassified to Investments under Solvency II.

11. INTANGIBLE ASSETS

Intangible assets are defined as identifiable non-monetary asset without physical substance. The UK GAAP balance sheet shows intangible assets related to IT software, customer relationships and distribution channels acquired in the purchase of Ellipse.

These are permitted assets under UK GAAP as long as it is probable that the expected future economic benefits will flow to the entity and the cost or value of the asset can be measured reliably.

In accordance with Article 12 of the Solvency II Delegated Acts, intangible assets are valued at nil for Solvency II purposes since these cannot be sold separately and no quoted active market exists for the same or similar assets.

12. REINSURANCE RECEIVABLES

Under UK GAAP, this represents balances in relation to reinsurance arrangements which are past due, specifically coinsurance commission. Reinsurer balances that are not past due are future cash flows and hence are reclassified to Solvency II Technical Provisions.

D.2. TECHNICAL PROVISIONS

The below technical provisions table has been extracted from Solvency II Balance Sheet which summarises the calculation of Technical Provisions using aggregated UKGAAP reserves as the starting point. The below table should be viewed in conjunction with the explanatory notes.

Technical Provisions – Solvency II Balance Sheet	UKGAAP	Solvency II Adjustment	Solvency II Valuation
	£ '000	£ '000	£ '000
Technical provisions - health (similar to life)	790	4,289	5,080
Technical provisions - life	487,891	85,610	573,501
Total Technical Provisions	488,682	89,899	578,581

D.2.1. VALUATION BASIS, METHODS AND MAIN ASSUMPTIONS

The best estimate liabilities are defined as the probability-weighted average of future cash flows, discounted to take into account the time value of money. The cash flow projection used in the calculation of the best estimate takes account of all the cash in-flows and out-flows required to settle the insurance and reinsurance obligations over their lifetime. Policy cashflows are modelled at a granular level (per policy basis in monthly increments) for both the individual and group protection. Uncertainty in the net cashflows to the Company is mitigated via the extensive use of reinsurance.

The key changes related to Technical Provisions in moving from the financial statements balance sheet to the Solvency II balance sheet are:

- Updating the yield curve to the Solvency II risk free rate. (Total £289.8m increase in technical provisions, net of reinsurance.)
- Replacing the UK GAAP Risk Adjustment with the Solvency II Risk Margin (a £111.3m decrease in technical provisions).
- A Transitional Measure on Technical Provisions (TMTP) has been used and has a value of £0 at 31 December 2018. The TMTP has not been subject to audit.

Technical provisions are grouped into the following key components:

- Best Estimate
 - Best Estimate Liability (BEL)
 - Other Best Estimate components
- Risk Margin: Additional provision to bring the Best Estimate to the level required to transfer the obligations to a third party undertaking.

Assumption Changes since 2017

On individual protection, the mortality, morbidity, lapse and expense bases have been reviewed and adjustments were made where necessary to align our expectations to actual experience.

Following the acquisition of Ellipse's group protection portfolio, a basis review was conducted. This resulted in the mortality and lapse basis being aligned to claims and lapse experience respectively. The group protection expense assumptions have been set to reflect expected expenses following the integration with AIG Life.

D.2.2. BEST ESTIMATE LIABILITY

In line with Article 77(2), the BEL is determined as a present value of the expected future cash flows using the relevant risk-free interest rate term structure. Neither the Matching Adjustment nor Volatility Adjustment is currently used in the discounting of liabilities. Furthermore, no use is made of transitional measures on risk-free rates.

AIG Life does not perform a stochastic calculation using simulation techniques; BEL is assessed deterministically. This involves determining a fixed set of assumptions (i.e. best estimate assumptions) which are used to project cash flows and calculate the BEL.

This approach is considered appropriate because the nature of the liabilities is simple in that there are no embedded options and guarantees (so no complicated policyholder behaviours to model) and associated management actions. There are no participating products where simulation techniques are more appropriate to use to ensure all likely scenarios are captured. With regard to contract boundaries

- All fixed term individual protection products are projected to the end of their term
- Individual Whole of Life contracts are projected until age 120 (assumed death)
- All group protection products are projected to their scheme renewal date

The projected cash flows are associated with existing contracts and obligations with uncertainty incorporated through an expected lapse rate. For individual protection, lapse rates are set at a policy level whereas for group protection lapse rates are set at a scheme level. Lapse rates for individual business have been estimated based on company experience combined with industry data. They vary principally by duration of policy and type of contract to reflect the anticipated experience of the business. The assumptions have been set based on a combination of the Company's own and other partners experience and other related industry experience. Lapse rates for group business have been set using past scheme lapse experience.

Expected cashflows are also influenced by mortality, morbidity and expense assumptions. These are updated each year and reviewed and approved by the AIG Life Board. For both individual and group protection, mortality and morbidity assumptions are set for each product based on the anticipated future experience of the business. The rates are based on published industry tables adjusted to take account of the AIG Life specific product features, distribution channels and socio-economic profile. The Company's principal mortality rates on individual business are based on TM00/F00 and the morbidity rates are based on ACL04 for Critical Illness and CMIR12 for income protection. These tables are public data tables set by the Continuous Mortality Investigation supported by the Institute and Faculty of Actuaries. Mortality improvements are allowed for based on standard industry (Continuous Mortality Investigation) models and other related expertise from the industry. Group life mortality tables are mainly based on previous claims experience. The contracts are valued using our long term expense assumptions which reflect the projected expense cost of the Company. Both scheme specific and member specific expenses are allowed for within the group business. The expenses are then applied at member level and subject to contract boundaries.

Assumptions are considered to be best estimate when they represent the "mean" or probability weighted average of possible outcomes to an uncertain event, i.e. actual experience could be equally likely to be better or worse than the assumption.

Article 77(2) also states that the best estimate liability shall be calculated gross, without deduction of the amounts recoverable from reinsurance contracts. The cash flows are therefore calculated gross of reinsurance recoveries expected from the reinsurance arrangement.

D.2.3. OTHER BEST ESTIMATE COMPONENTS

The Best Estimate line of the Solvency II Balance Sheet also contains some other liabilities. The details are as follows:

A. IBNS (Incurred but not settled)

IBNS is a combination of IBNR (Incurred but not reported) and RBNS (reported but not settled).

• IBNR is a liability for unreported claims which AIG Life expects to pay but are not aware yet that the claim incident has occurred. Its value determined using assumptions on the time to report claims, average claims and decrement rates. The same methodology is applied to both individual and group protection business. Once a claim is reported, investigations are generally carried out to collect all the required documents or in a small number of cases to probe further into the causes that led to the insured event. An allowance is made for claims that have been reported but not settled at the Solvency II balance sheet reporting date. This comprises of the face value of the claims payable without any adjustment for a level of claim rejection.

B. Policyholder Premiums Due

Premiums which have not yet been paid to the Company also need to be taken into account. Typically policyholders pay their premiums on a monthly basis and this balance sheet line reflects premiums due in the last month of the reporting period (December 2018 in this case) which have not been paid in the period.

D.2.4. RISK MARGIN

AIG Life's approach to calculating the Risk Margin is in line with Method 1 in EIOPA's hierarchy of simplifications for the Risk Margin.

The AIG Life Risk Margin is the total of the Risk Margins of the individual and group protection portfolios, where each is produced as follows:

- determine the SCR relating to current obligations at the balance sheet reporting date (time zero)
- project it for each future time period until the existing business runs-off or, in the case of group protection, reaches a contract boundary.
- calculate the cost of holding this capital to support the business for each future year
- discount it using the risk discount rate to determine Risk Margin.

The Standard Formula SCR for Underwriting Risk, Counterparty Default Risk, Operational Risk and Catastrophic Risks are taken into account in Risk Margin calculation. The major component of Market Risk SCR is Interest Rate Risk which is considered hedgeable and therefore not required to be included in the Risk Margin calculation. This methodology breaks down the SCR by risk component and by line of business in order to run them off individually. It allows consideration of duration for each line of business.

The future SCRs for each risk are then aggregated using the correlation matrix in the Standard Formula and the future SCR is discounted with the appropriate GBP yield curve as prescribed by EIOPA (consistent with the yield curve applied for discounting the Technical Provisions). It is then multiplied by the Cost of Capital to obtain the final Company Risk Margin. The Cost of Capital used is 6% as required by EIOPA.

An allocation of the Risk Margin by Solvency II lines of business is also produced using the allocation of the non-hedgeable SCR by lines as a proxy.

The risk drivers used to run off the SCR (for both individual and group protection) for each risk are shown below. For group schemes, number of inforce policies means number of members inforce.

Risk type	Sub-risk type	Risk Driver
Default	n/a	PV of Reinsurance Claims
	Mortality	Sum Assured
	Longevity	n/a
	Disability	Sum Assured
Life	Lapse	Number of in-force policies
	Expenses	PV of expenses
	Revision	n/a
	CAT	Sum Assured
	Mortality	Sum Assured
	Longevity	PV of total butgo
A CONTRACTOR OF THE PARTY OF TH	Disability	Sum Assured
Health	Lapse	Number of in-force policies
	Expenses	PV of expenses
	Health CAT	Sum Assured
perational	n/a	Number of in-force policies

D.2.5. VALUE OF TECHNICAL PROVISIONS FOR EACH MATERIAL LINE OF BUSINESS

Line of Business Technical	Best Esti	Best Estimate		Risk Margin		Reinsurance Recoverable		Net technical provisions		
Provisions	2018	2017	2018	2017	2018	2017	2018		2017	
	£ '000	£ '000	£ '000	£ '000	£ '000	£ '000	£ '000		£ '000	
Life	526,588	355,361	46,913	44,282	626,659	403,144	- 53,158	3 -	3,501	
Health	- 14,187	21,806	19,267	17,150	47,934	88,617	- 42,854	-	49,660	
Total	512,401	377,167	66,180	61,432	674,593	491,760	- 96,013	3 -	53,161	

Health insurance has a negative contribution to the gross best estimate. After Solvency II adjustments, the gross best estimate for the period is £512m. The Gross Technical Provisions after inclusion of Risk Margin of £66m is £579m. The Net (of reinsurance) Technical Provisions have reduced from -£53m to -£96m over 2018.

D.3. OTHER LIABILITIES

The below liabilities table has been extracted from the Economic Balance Sheet (EBS) which details the derivation of Solvency II values from UK GAAP values. The below table should be viewed in conjunction with the explanatory notes.

Liabilities (excluding technical provisions) – Solvency II Balance Sheet	Notes	UK GAAP	Solvency II Adjustment	Solvency II Valuation	
		£ '000	£ '000	£ '000	
Provisions other than technical provisions	1	-	68,130	68,130	
Pension benefit obligations		1	-		
Deposits from reinsurers		-	-	- 3	
Deferred tax liabilities	2	1,729	- 1,729		
Insurance & Intermediaries payable	3	928	-	928	
Reinsurance payables	4	96,815	- 6,586	90,229	
Payables(trade, not insurance)	5	68,130	- 57,369	10,761	
Subordinated liabilities not in Basic Own Funds		-	-		
Subordinated liabilities in Basic Own Funds	6	-	15,000	15,000	
Any other liabilities, not elsewhere shown	7	13,637	- 8,722	4,915	
Total Technical Provisions		488,682	89,899	578,581	
Total Liabilities (including technical provisions)		669,921	98,622	768,543	

D.3.1. VALUATION BASIS, METHODS AND MAIN ASSUMPTIONS

In Solvency II, the valuation of liabilities other than technical provisions is recognised in accordance with market consistent valuation methods as set out in the Solvency II Directive and the Technical Specifications for Solvency II. There have been no changes to the recognition and valuation bases used or estimations during the period. The applicable areas where differences were identified for the Company are set out as below:

1. PROVISIONS OTHER THAN TECHNICAL PROVISIONS

These comprise liabilities of uncertain timing or amount. The provisions are recognised as liabilities (assuming that a reliable estimate can be made) when they represent obligations and it is probable that an outflow of resources embodying economic benefits will be required to settle the obligations.

Provisions and accruals are valued using discounted best estimate liabilities that are probability weighted in accordance with IAS 37.

2. DEFERRED TAX LIABILITIES

A net deferred tax asset has been calculated under Solvency II. (See section D1.5 Deferred Tax Assets). Hence when moving from the UK GAAP balance sheet to the Solvency II balance sheet, the UK GAAP Deferred Tax Liability is first removed and the balance of the SII Deferred Tax Asset is shown as a SII asset.

3. INSURANCE & INTERMEDIARIES PAYABLE

On both the UK GAAP and Solvency II balance sheets, Insurance and Intermediaries payables represents commission due to intermediaries that has fallen due by the balance sheet date but has not yet been settled.

4. REINSURANCE PAYABLES

Under UK GAAP, Reinsurance Payables represents "creditors arising out of reinsurance operations" and "Loans".

In the case of AIG Life, "Loans" represents the amount due to reinsurers under external financing arrangements. This liability are measured as the amount due, which represents the amount expected to be paid. This is considered a fair market value of this liability and no allowance is made for "own credit risk". An adjustment is needed because under Solvency II, the liability forms part of the Technical Provisions as it is not past-due.

5. PAYABLES (TRADE, NOT INSURANCE)

Under UK GAAP, Trade Payables are carried at amortised cost using the effective interest method. Trade Payables solely comprise amounts which fall due within 12 months and are considered to be held at fair value under UK GAAP. It typically includes amounts due to employees, suppliers, public entities, etc. which are not insurance-related. At 2018 year-end, AIG Life held an additional provision for final payments due following the Ellipse transaction.

In the Solvency II balance sheet, all these items are reclassified to "Provisions other than Technical Provisions" and Trade Payables only holds a provision for tax (which was classified under Any Other Liability on the UK GAAP balance sheet).

6. SUBORDINATED LIABILITIES

The Solvency II balance sheet holds subordinated liabilities. These are debts which rank after other specified debts when the undertaking is liquidated. The subordinated debt is provided by AHEL and qualifies as Tier 2 capital under the Solvency II regime.

7. ANY OTHER LIABILITIES, NOT ELSEWHERE SHOWN

On the UK GAAP balance sheet, this consists of accrued charges and provisions for tax. Two changes are made to produce Any Other Liabilities on the Solvency II balance sheet:

- the tax provision is transferred out into the Trade Payables and
- the cash balance from Cash and Cash Equivalents is included

ALTERNATIVE METHODS FOR VALUATION

AIG Life Limited does not use any alternative methods of Valuation.

D.5. **ANY OTHER MATERIAL INFORMATION**

There is no other material information regarding the Solvency II valuation of assets and liabilities.



Solvency & Financial Condition Report 2018

E. Capital Management

The 'Capital Management' section of the report describes the internal operational structures/procedures underlying capital management within the Company as well as the projections of capital position over a three year planning horizon. The Capital Plan is updated at least annually or more frequently if a material change occurs to the Company's risk or capital profile, business strategy, the macro-economic outlook or if regulatory feedback warrants a change.

Key elements include:

- Own Funds;
- SCR and MCR;
- Non-compliance with SCR and MCR.

E. CAPITAL MANAGEMENT

E.1. OWN FUNDS

The Company's Own Funds are comprised of items on the balance sheet which are referred to as basic Own Funds and off balance sheet items that may be called up to absorb losses referred to as ancillary Own Funds. This sub-section of the report aims to provide a view of capital management activities in the Company over the period, its capital management methods and the structure, amount and quality of Own Funds.

E.1.1. APPROACH TO CAPITAL MANAGEMENT

The Company's Actuarial Function is responsible for its capital management. Capital planning is considered pivotal in decision making and for the production of the Board approved annual business and capital plan.

Capital management focuses on two aspects:

- Ensuring that there is sufficient coverage of both the regulatory capital requirements (MCR and SCR) as well as the economic capital targets set.
- Optimisation of the quality of available Own Funds, in respect of the capital position of the wider organisation.

The Actuarial function provides the Board and BARC with information on the Company's capital position and monitors the surplus over internal and regulatory capital requirements. The Chief Actuary leads the internal and regulatory stress and scenario testing.

The AIG Life Target Solvency Ratio documents internal minimum capital levels. It is designed to ensure the Company can meet its regulatory capital requirements in a 1 in 30 year stress. The Multi-Year Budget shows capital projections for the upcoming three years under a baseline scenario which allows for future strategic initiatives. These projections are also produced under stressed demographic, macroeconomic and financial market scenarios via the Own Risk and Solvency Assessment (ORSA). The ORSA describes the capital implications and actions required in the event that a stress scenario occurs. These actions are documented in the Capital Management Action Plan, approved by the AIG Life Board.

E.1.2. CAPITAL MANAGEMENT PROCESS AND POLICY

AIG Life has a Capital Management Policy in place which is approved by the Board, concerned with all matters relating to the capital level and capital structure of the Company. It establishes a formal capital assessment and management framework in order to achieve the following objectives:

- Ensuring adequate capital is maintained within the Company to meet regulatory requirements and ensuring capital is available to support strategic plans.
- Optimising the Company's sources and usage of capital.
- Ensuring that excess capital is returned to Group on a timely basis without compromising the other objectives, as above.

The Capital Management Policy has regard to the level and structure of capital. It aims to ensure the Company's capital resources:

- Cover the PRA's requested amount above Minimum Capital Level, where relevant.
- Ensure the risk appetite approved by the Board as part of the Risk Appetite Framework is not breached.

The Company has an active capital management process to ensure it meets regulatory capital requirements.

E.1.3. COMPOSITION AND QUALITY OF OWN FUNDS

Under Solvency II regulation, capital is referred to as Own Funds and the regulation distinguishes between Basic Own Funds and Ancillary Own Funds. Capital under Solvency II starts with the excess of assets over liabilities. Qualifying subordinated debt is then added to this and the combined amount is known as Basic Own Funds.

The whole amount is classified into tiers of Own Funds. Restrictions are applied to limit the extent to which the various components of Own Funds can be used to meet the capital requirements.

E.1.3.1. BASIC OWN FUNDS TIER 1

The Basic Own Funds Tier 1 criteria are met by:

- Ordinary share capital.
- Share premium account related to ordinary share capital.
- Solvency II Reconciliation reserve (UK GAAP to EBS adjustments).

The Basic Own Funds have been classified and tiered in accordance with the Company Own Funds Policy. The Company's ordinary share capital and the related share premium amount are classified as Tier 1 capital since the Company's Articles of Association permit the cancellation of dividends after they have been declared.

The reconciliation reserve comprises the remainder of the excess of assets over liabilities, after deductions for any net deferred tax assets classified under Tier 3 and any foreseeable dividends.

E.1.3.2. BASIC OWN FUNDS TIER 2

The maximum eligible Tier 2 own funds, as at 31/12/18, is £59.9m. The Tier 2 basic own funds have been classified and tiered in accordance with the Company Own Funds Policy document.

E.1.3.3. ANCILLARY OWN FUNDS

Subordination

Tier 2 and 3 Ancillary Own Funds rank after all other claims in the event of winding-up proceedings regarding the company. Ancillary Own Funds must satisfy the following conditions i.e. they:

- Do not include any features which may cause or accelerate the insolvency of the Company.
- Are immediately available to absorb losses.
- Are undated and non-redeemable.
- Allow the cancellation of dividends (since the Articles of Association do not prohibit such cancellation).
- Allow the Company full flexibility over the payment of dividends.
- Are free of encumbrances and are not connected with any other transaction which when considered with the shares (and related share premium) could result in the shares not satisfying the other Tier 1 requirements.

Ancillary Own Funds

The Ancillary Own Funds held by the Company amount to a total £80m across two Letters of Credit. These are classified as Tier 2 Capital under Solvency II. As at 31/12/2018, £44.9m qualified as eligible own funds.

E.1.3.4. RECONCILIATION RESERVE

The reconciliation reserve is classified as Tier 1 capital in accordance with the Solvency II regulations. It is calculated as per the table below. Movements in the reconciliation reserve will be largely driven by movements in the excess of assets over liabilities. This excess has sensitivity to the level of interest rates however this is monitored and mitigated by asset-liability management.

	£ '000
	229,645
	301,885
	86,725
	22,110
	_
-	181,075

E.1.3.5. SUBORDINATED LIABILITIES

Subordinated liabilities qualify as Tier 2 capital under the transitional measures for Solvency II. The Solvency II balance sheet contains £15m of subordinated debt provided by AHEL. This amount was unchanged over 2018.

E.1.3.6. NET DEFERRED TAX ASSETS

This comprises the deferred tax assets on the Solvency II balance sheet. This is classified as Tier 3 capital in accordance with the Solvency II regulations.

E.1.3.7. ELIGIBLE OWN FUNDS

The classification into tiers is relevant to the determination of eligible own funds. These are the own funds that are eligible for covering the regulatory capital requirements – the solvency capital requirement and the minimum capital requirement. For example, the minimum capital requirement must be covered by Tier 1 and Tier 2 capital and may not therefore be covered by Tier 3 capital. The extent to which the tiers are eligible to cover the capital requirements is set out in the implementing measures (also known as Delegated Acts).

The tables below presents the amount of total eligible funds to the SCR and basic own funds for MCR with respect to tiers as at 2018 and 2017:

2018 YE

Available funds	Total	Tier 1 – restricted	Tier 2	Tier 3
	£ '000		£ '000	£ '000
Ordinary share capital	301,885			
Share premium	86,725			
Net deferred tax assets	22,110			22,110
Reconciliation Reserve -	181,075			
Subordinated Liabilities	15,000		15,000	
Ancillary Own Funds (LOC)	80,000		80,000	
Total available own funds	324,645		95,000	22,110
Total eligible own funds to meet the SCR	267,374		59,839	-
Total eligible own funds to meet the MCR	216,679	4	9,144	-

2017 YE

Available funds	Total	Tier 1 – restricted	Tier 2	Tier 3
	£ '000		£ '000	£ '000
Ordinary share capital	301,110			
Share premium	10,000			
Net deferred tax assets	22,599			22,599
Reconciliation Reserve	- 128,833			
Subordinated Liabilities	15,000		15,000	
Ancillary Own Funds (LOC)	80,000		80,000	
Total available own funds	299,876	-	95,000	22,599
Total eligible own funds to meet the SCR	234,025	1.4	51,748	-
Total eligible own funds to meet the MCR	187,452	- 1	5,175	75

Movements over the Reporting Period

The AIG Life ordinary share capital increased in the year with the issue of 775,000 ordinary share of £1 for a consideration of £100 per share. This increased ordinary share capital by £775,000 to £301,885,000.

The share premium account related to ordinary share capital increased by £76,725,000 to £86,725,000 due to the issue of 775,000 ordinary shares of £1 for a consideration of £100 per share.

These increases relate to the acquisition of the Ellipse business as well as two service companies that administered the Ellipse business, Group Risk Services Limited and Group Risk Technologies Limited. To fund the acquisition, AIG Life issued 775,000 shares for a consideration of £77.5m during the year.

Tier 2 basic own funds remained at £15m throughout 2018. This consisted of one tranche of subordinated debt where AHEL is the counterparty.

E.1.3.8. ELIGIBLE OWN FUNDS TO COVER CAPITAL REQUIREMENTS

The Solvency Capital Requirement (SCR) reflects a level of eligible own funds that enables the Company to absorb significant losses and that gives reasonable assurance to policyholders and beneficiaries that payments will be made as they fall due.

The Minimum Capital Requirement (MCR) is a minimum level below which the amount of resources should not fall. It is necessary that it is calculated in accordance with the standard formula, which is subject to a defined floor and cap based on the risk-based SCR.

The table below presents the ratio of eligible own funds that the Company holds to cover the SCR and MCR:

Eligible Own Funds				
	£ '000			
SCR	119,678			
MCR	45,721			
Ratio of Eligible own funds to SCR	223%			
Ratio of Eligible own funds to MCR	474%			

E.1.3.9. STRUCTURE, AMOUNT AND QUALITY OF BASIC ANCILLARY OWN FUNDS

Own funds that do not fall within the definition of basic own funds are known as ancillary own funds. The Company currently has two Letters of Credit which are classified as Tier 2 Capital which count toward the capital buffer under Solvency II as permitted by the PRA.

The first Letter of Credit for £45m was approved on the 14/06/2016 and executed on the 17/06/2016 with a 4-year duration until 01/01/2020. The second Letter of Credit approved on the 15/11/2016 and executed on the 16/11/2016 was for £35m and also has a 4-year duration until 01/01/2020. Both Letters of Credit are provided by Barclays Bank Plc.

E.1.4. TRANSITIONAL ARRANGEMENTS

AIG Life received approval to use a Transitional Measure on Technical Provisions during 2017. This had a £0 value as at 31st December 2018. No other transitional measures are in place.

E.1.5. MATERIAL DIFFERENCES BETWEEN EQUITY IN THE FINANCIAL STATEMENTS AND THE EXCESS OF ASSETS OVER LIABILITIES

Capital resources are calculated differently under Solvency II and UK GAAP resulting from differences in the classification and valuation of certain items under Solvency II definitions compared to UK GAAP:

- Deferred acquisition costs are not recognised under Solvency II.
- Intangibles are disallowed unless they can be readily sold.
- Technical provisions are recalculated under Solvency II on a discounted best estimate basis.
- Unearned premium reserves, generated by Group Protection business, are not separately recognised under Solvency II. Under Solvency II, all future Group Protection cashflows are included in the best estimate liability.
- Deferred tax value changes due to all of the above.
- Debts owed to credit institutions qualify as being recognised as a Tier 2 instrument.

The Company's Own Funds position is different from the equity stated in its financial statements for a number of reasons.

The following table reconciles the equity in the financial statements to the excess of assets over liabilities under Solvency II. Further details regarding reconciling items are set out in the respective notes identified below:

Excess of Assets over Liabilities – Attribution of Valuation Difference				
		£ '000		
Equity in Financial Statements		427,822		
Difference in the valuation of assets		99,555		
Difference in the valuation of technical provisions		89,899		
Difference in the valuation of other liabilities		23,724		
Excess of assets over liabilities		214,645		
Add: Subordinated liabilities		15,000		
Less: Foreseeable dividends				
SII Basic own funds		229,645		

Valuation differences are representative of items of assets and liabilities which have been valued on a different basis for Solvency II reporting purposes compared with UK GAAP.

Subordinated liabilities are included as a reconciling item in the table above since they are treated as liabilities for UK GAAP but count towards Own Funds for Solvency II.

Ancillary Own Funds represent a difference as these are off-balance sheet items for UK GAAP reporting, but have been approved for use as Own Funds for Solvency II.

Deductions made to Own Funds are those explicitly required under Solvency II for solo insurers, both in respect of available Own Funds and also as a result of applying tiering to Own Funds to reflect the relative quality of items of Own Funds eligible to cover the SCR.

E.1.6. CAPITAL INSTRUMENTS AND RING FENCED FUNDS

During the period, no capital instruments were issued or redeemed. In addition, there were no restricted own funds due to ring fencing.

E.1.7. ANY MATERIAL CHANGES TO THE SOLVENCY CAPITAL REQUIREMENT AND TO THE MINIMUM CAPITAL REQUIREMENT OVER THE REPORTING PERIOD.

The SCR increased over 2018 due to adverse movements in the EIOPA yield curve and the restructuring of our asset portfolio. This was partly offset by reinsurance initiatives, including implementing a third tranche of lapse reinsurance, as well as catastrophe risk reinsurance on group protection products. Compared to Q4 17, the SCR has increased from £103,496k to £119,678k at Q4 18. The MCR has moved from £25,874k at Q4 17 to £45,721k at Q4 18.

E.2. SOLVENCY CAPITAL REQUIREMENT AND MINIMUM CAPITAL REQUIREMENT

The SCR and MCR requirement section of the report aims to provide a comprehensive view to assess the adequacy of the Company's capital in line with the regulatory requirements.

E.2.1. SOLVENCY CAPITAL REQUIREMENT (SCR)

The SCR is the amount of funds that the Company is required to hold in line with the Solvency II Directive issued by the European Union (EU) in 2009. SCR is a formula based figure calibrated to ensure that all quantifiable risks are taken into account, including life and heath underwriting, market, credit, operational, and counterparty risk.

The Company uses the Standard Formula to calculate its Solvency Capital Requirement. The amount of the SCR at the end of the period is £119.7m. The addition of the group protection portfolio following the purchase of Ellipse has been allowed for in the SCR calculation. Due to contract boundaries and the use of catastrophe reinsurance, the main impact of group protection on SCR is through the additional requirement to hold Accident Concentration SCR on the group Income Protection schemes. The standard formula stresses on group protection have been applied at an individual member level rather that a scheme level, in keeping with AIG Life's preferred modelling methodology.

The assessment of the SCR using the standard formula approach is based on a modular approach consisting of a core of life; market; health and counterparty default risks with associated sub-modules. These are aggregated in the standard formula using correlation matrices, both at the sub-module and the main module level. The operational risk component and adjustments for risk absorbing effect of deferred taxes are then allowed for, to give the overall SCR.

Hence, the Solvency Capital Requirement (SCR) is calculated as follows:

```
SCR = BSCR + SCR<sub>op</sub>_Adj
```

Where

SCR = The Overall Standard Formula Capital Charge.

BSCR = Basic Solvency Capital Requirement.

Adj = Adjustment for Risk Absorbing Effect of Deferred Taxes.

SCR_{op} = The Capital Charge for Operational Risk.

Here, the "delta-BoF" (Δ BoF where BoF means Basic Own Funds) approach is used for capturing the impact of the underlying risk module. Note that the expression Δ BoF has a sign convention whereby positive values signify a loss.

In order to calculate Δ BoF, the base scenario as well as the stressed assets and liabilities will need to be calculated. The cashflows for each of these scenarios is then discounted to determine the corresponding present value of assets and liabilities. The difference between the base and the stressed assets and liabilities is the Δ BoF.

The ΔBoF is based on the Solvency II balance sheet that excludes the risk margin component of the technical provisions (i.e. uses only the best estimate liability component of the technical provisions). Furthermore when calculating ΔBoF the following need to be allowed for:

- Where risk mitigation techniques are used in the calculation of the SCR, the scenarios required for the calculation of the life, health, market and default risk modules incorporate its effect;
- The impact of hedging instruments where a financial risk mitigation instrument has been utilised;
 and
- The revaluation of technical provisions allowing for any relevant adverse changes in the option take-up behaviour of policyholders in the scenario.

AIG Life does not take account of any financial risk mitigation techniques.

AIG Life does not use any undertaking specific parameters. The only simplification used is in the Life Catastrophe sub-module, where the simplification laid out in Article 96 of the Delegated Acts is used i.e. SCR is a fixed percentage of the capital at risk. The use of TMTP has no impact on the SCR.

The stress scenarios for underwriting risks in life insurance and SLT health insurance are instantaneous, and do not allow for future new business.

The table below highlights the capital requirements for each risk module. Diversification is calculated using the standard formula correlation matrices and largely arises from diversification between modules (£47,852k) and diversification within the Health module between Lapse and Disability Risk (£15,127k in total for the Health module):

Capital Requirement for each risk module	Net solvency capital requirement	
	£'000	
Total Capital Requirement For Market Risk	27,951	
Total capital requirement for counterparty default risk	17,985	
Total capital requirement for life underwriting risk	76,275	
Total capital requirement for health underwriting risk (Net)	38,768	
Total capital requirement for non-life underwriting risk	-	
Diversification	- 47,852	
Intangible asset risk	-	
Basic Solvency Capital Requirement	113,127	
Capital requirement for operational risk	12,069	
Loss-absorbing capacity of technical provisions		
Loss-absorbing capacity of deferred taxes	- 5,517	
Diversification within ring fenced funds and between ring fenced funds and remaining part		
Net Solvency Capital Requirements calculated using standard formula	119,678	

The operational risk capital is calculated based on factors applied to the technical provisions and premiums for each line of business underwritten. This is subject to regulatory minimum capital holdings.

E.2.2. MINIMUM CAPITAL REQUIREMENT (MCR)

The Company uses the Standard Formula to calculate its Minimum Capital Requirement (MCR). The amount of the MCR for the reporting period is £45.7m. Unlike 2017 year-end, the MCR floor of 25% of SCR is not the biting element of the MCR formula. The Linear MCR is calculated as a function of capital at risk and the best estimate liability. The following table shows the MCR calculation:

MCR Calculation	MCR	
	£ '000	
Linear MCR	45,721	
SCR	119,678	
MCR cap	53,855	
MCR floor	29,920	
Absolute floor of the MCR	3,288	
Minimum Capital Requirement	45,721	

Information on the Inputs used to calculate the MCR

The MCR calculation uses inputs as required by the standard formula. In particular, the SCR, Capital At Risk, BEL and Sum Assured are required. This data is provided at the same granularity and accuracy as for the SCR calculation itself. The use of TMTP has no impact on the MCR.

E.3. USE OF DURATION-BASED EQUITY RISK SUB-MODULE IN THE CALCULATION OF THE SOLVENCY CAPITAL REQUIREMENT

The Company did not make use of the duration-based equity risk sub-module in the reporting during the reporting period.

E.4. DIFFERENCES BETWEEN THE STANDARD FORMULA AND ANY INTERNAL MODEL USED

The Company uses the Standard Formula to calculate the SCR and therefore no differences exist.

E.5. NON-COMPLIANCE WITH THE MCR AND NON-COMPLIANCE WITH THE SCR

During the reporting period, there were no instances of non-compliance with the Solvency II capital requirements. In addition, the Company held Own Funds in excess of both the SCR and MCR requirements over the reporting period.

E.6. ANY OTHER INFORMATION

There is no other material information.

STATEMENT OF DIRECTORS' RESPONSIBILITIES IN RESPECT OF THE SOLVENCY AND FINANCIAL CONDITION REPORT (SFCR)

We acknowledge our responsibility for preparing the SFCR in all material respects in accordance with the PRA Rules and the Solvency II Regulations.

We are satisfied that:

- a) throughout the financial year in question, the insurer has complied in all material respects with the requirements of the PRA Rules and the Solvency II Regulations as applicable to the insurer; and
- b) it is reasonable to believe that the insurer has continued so to comply subsequently and will continue so to comply in future.

The SFCR was approved by the Board of Directors on 15^{th} April 2019 and was signed on its behalf by:

Donald MacLean Chief Financial Officer

Ja Mil-

The AIG Building, 58 Fenchurch Street, London, EC3M 4AB

REPORT OF THE EXTERNAL INDEPENDENT AUDITORS TO THE DIRECTORS OF AIG LIFE LIMITED ('THE COMPANY')

Report on the Audit of the relevant elements of the Solvency and Financial Condition Report

Except as stated below, we have audited the following documents prepared by the Company as at 31 December 2018:

- The 'Valuation for solvency purposes' and 'Capital Management' sections of the Solvency and Financial Condition Report of the Company as at 31 December 2018, ('the Narrative Disclosures subject to audit'); and
- Company templates S.02.01.02, S.12.01.02, S.22.01.21, S.23.01.01, S.25.01.21 and S.28.01.01 ('the Templates subject to audit').

The Narrative Disclosures subject to audit and the Templates subject to audit are collectively referred to as the 'relevant elements of the Solvency and Financial Condition Report'.

We are not required to audit, nor have we audited, and as a consequence do not express an opinion on the **Other Information** which comprises:

- The 'Summary', 'Business and performance', 'System of governance' and 'Risk profile' elements of the Solvency and Financial Condition Report;
- Company templates S.05.01.02;
- Information calculated in accordance with the previous regime used in the calculation of the transitional measure on technical provisions, and as a consequence all information relating to the transitional measure on technical provisions as set out in the Appendix to this report;
- The written acknowledgement by management of their responsibilities, including for the preparation of the Solvency and Financial Condition Report ('the Responsibility Statement').

To the extent the information subject to audit in the relevant elements of the Solvency and Financial Condition Report includes amounts that are totals, sub-totals or calculations derived from the Other Information, we have relied without verification on the Other Information.

In our opinion, the information subject to audit in the relevant elements of the Solvency and Financial Condition Report of the Company as at 31 December 2018 is prepared, in all material respects, in accordance with the financial reporting provisions of the PRA Rules and Solvency II regulations on which they are based, as supplemented by supervisory approvals.

Basis for opinion

Opinion

We conducted our audit in accordance with International Standards on Auditing (UK) (ISAs (UK)) including ISA (UK) 800 and ISA (UK) 805, and applicable law. Our responsibilities under those standards are further described in the *Auditors' Responsibilities for the Audit of the relevant elements of the Solvency and Financial Condition Report* section of our report. We are independent of the Company in accordance with the ethical requirements that are relevant to our audit of the Solvency and Financial Condition Report in the UK, including the FRC's Ethical Standard as applied to public interest entities, and we have fulfilled our other ethical responsibilities in accordance with these requirements. We believe that the audit evidence we have obtained is sufficient and appropriate to provide a basis for our opinion.

Conclusions relating to going concern

ISAs (UK) require us to report to you where:

- the directors' use of the going concern basis of accounting in the preparation of the Solvency and Financial Condition Report is not appropriate; or
- the directors have not disclosed in the Solvency and Financial Condition Report any identified
 material uncertainties that may cast significant doubt about the Company's ability to continue
 to adopt the going concern basis of accounting for a period of at least twelve months from the
 date when the Solvency and Financial Condition Report is authorised for issue.

We have nothing to report in respect of the above matters.

However, because not all future events or conditions can be predicted, this statement is not a guarantee as to the Company's ability to continue as a going concern. For example, the terms on which the United Kingdom may withdraw from the European Union are not clear, and it is difficult to evaluate all of the potential implications on the Company's trade, customers, suppliers and the wider economy.

Emphasis of Matter - Basis of Accounting

We draw attention to the 'Valuation for solvency purposes' and 'Capital Management' sections and other relevant disclosures of the Solvency and Financial Condition Report, which describe the basis of accounting. The Solvency and Financial Condition Report is prepared in compliance with the financial reporting provisions of the PRA Rules and Solvency II regulations, and therefore in accordance with a special purpose financial reporting framework. The Solvency and Financial Condition Report is required to be published, and intended users include but are not limited to the Prudential Regulation Authority. As a result, the Solvency and Financial Condition Report may not be suitable for another purpose. Our opinion is not modified in respect of this matter.

Other Information

The Directors are responsible for the Other Information.

Our opinion on the relevant elements of the Solvency and Financial Condition Report does not cover the Other Information and we do not express an audit opinion or any form of assurance conclusion thereon.

In connection with our audit of the Solvency and Financial Condition Report, our responsibility is to read the Other Information and, in doing so, consider whether the Other Information is materially inconsistent with the relevant elements of the Solvency and Financial Condition Report, or our knowledge obtained in the audit, or otherwise appears to be materially misstated. If we identify such material inconsistencies or apparent material misstatements, we are required to determine whether there is a material misstatement in the relevant elements of the Solvency and Financial Condition Report or a material misstatement of the Other Information. If, based on the work we have performed, we conclude that there is a material misstatement of this Other Information, we are required to report that fact. We have nothing to report in this regard.

Responsibilities of Directors for the Solvency and Financial Condition Report

The Directors are responsible for the preparation of the Solvency and Financial Condition Report in accordance with the financial reporting provisions of the PRA rules and Solvency II regulations which have been supplemented by the approvals made by the PRA under the PRA Rules and Solvency II regulations on which they are based, as detailed below:

Approval to use the transitional measure on technical provisions

The Directors are also responsible for such internal control as they determine is necessary to enable the preparation of a Solvency and Financial Condition Report that is free from material misstatement, whether due to fraud or error.

The Directors have elected to comply with the External Audit Part of the PRA Rulebook for Solvency II firms as if it applied to the Company, notwithstanding that the Company is a small firm for external audit purposes (as defined in the PRA Rulebook).

Auditors' Responsibilities for the Audit of the relevant elements of the Solvency and Financial Condition Report

It is our responsibility to form an independent opinion as to whether the information subject to audit in the relevant elements of the Solvency and Financial Condition Report is prepared, in all material respects, in accordance with financial reporting provisions of the PRA Rules and Solvency II regulations on which they are based.

Our objectives are to obtain reasonable assurance about whether the relevant elements of the Solvency and Financial Condition Report are free from material misstatement, whether due to fraud or error, and to issue an auditors' report that includes our opinion. Reasonable assurance is a high level of assurance, but it is not a guarantee that an audit conducted in accordance with ISAs (UK) will always detect a material misstatement when it exists. Misstatements can arise from fraud or error and are considered material if, individually or in the aggregate, they could reasonably be expected to influence the decision making or the judgement of the users taken on the basis of the Solvency and Financial Condition Report.

A further description of our responsibilities for the audit is located on the Financial Reporting Council's website at: www.frc.org.uk/auditorsresponsibilities. This description forms part of our auditors' report.

This report, including the opinion, has been prepared for the Board of Directors of the Company in accordance with our letter of engagement dated 3 October 2018 and External Audit rule 2.1 of the Solvency II firms Sector of the PRA Rulebook as if it applied to the Company, and for no other purpose. We do not, in providing this report, accept or assume responsibility for any other purpose or to any other party save where expressly agreed by our prior consent in writing.

Report on Other Matters

The Directors have requested that we consider whether the Other Information is materially inconsistent with our knowledge obtained in the audit of the Company's statutory financial statements as if the Company was subject to the External Audit Part of the PRA Rulebook for Solvency II firms. If, based on the work we have performed, we conclude that there is a material misstatement of this other information, we are required to report that fact. We have nothing to report in this regard.

The engagement partner on the audit resulting in this independent auditors' report is Mark Bolton.

PricewaterhouseCoopers LLP

riewaterhouse loopes 44

Chartered Accountants

7 More London Riverside

18 April 2019

Appendix – relevant elements of the Solvency and Financial Condition Report that are not subject to audit

The relevant elements of the Solvency and Financial Condition Report that are not subject to audit comprise:

- The following elements of template S.12.01.02
 - Rows R0110 to R0130 Amount of transitional measure on technical provisions-
- The following elements of template S.22.01.21
 - Column C0030 Impact of transitional on technical provisions
- Elements of the Narrative Disclosures subject to audit identified as 'unaudited'.

F. APPENDICES TO THE SOLVENCY AND FINANCIAL CONDITION REPORT

F.1.	GLOSSARY		
A		K	
AIG	American Insurance Group	KRI	Key Risk Indicator
AHEL	AIG Holdings Europe Limited	L	
BARC	Board Audit & Risk Committee	LAC - DT	Loss Absorbing Capacity of Deferred Taxes
В		LIBOR	London Interbank Offer Rate
BCM	Business Continuity Management	LoC	Letters of Credit
BoE	Bank of England	M	Louisia di Gradit
С			
CAT	Catastrophe	MCR	Minimum Capital Requirement
ССО	Chief Compliance Officer	N	
CEO	Chief Executive Officer	NB	New Business
CFO	Chief Financial Officer	0	
CRO	Chief Risk Officer	ORSA	Own Risk Solvency Assessment
D		P	,
DAC	Deferred Acquisition Costs	501	D 61 11
DM	Direct Marketing	P&L	Profit and Loss
DTA	Deferred Tax Asset	PRA	Prudential Regulatory Authority
_		PWC	Pricewaterhousecoopers
E	5	R	
EBS	Economic Balance Sheet	RCC	Risk and Capital Committee
EIOPA	European Insurance and	RI	Reinsurance
FDM	Occupational Pensions Authority	RM	Risk Management
ERM	Enterprise Risk Management	S	
EU	European Union	SAA	Strategic Asset Allocation
F		SCR	Solvency Capital Requirement
FCA	Financial Conduct Authority	SII	Solvency II
FOS	Financial Ombudsman Service	CMCCD	Senior Managers & Certification
G		SM&CR	Regime
GAAP	Generally Accepted Accounting	STI	Short Term Incentive
	Principles	Т	
Н		TDC	Total Direct Compensation
HSBC	Hong Kong Shanghai Banking Corporation	U	rotal Birect Compensation
ı	Corporation		
		UK	United Kingdom
IFRS	International Financial Reporting Standards	V VAT	Value Added Tax

F.2. PUBLIC QRTS

MONETARY AMOUNTS IN GBP £000'S

S.02.01.02 Balance sheet

		Solvency II value
	Assets	C0010
R0010	Goodwill	
R0020	Deferred acquisition costs	
R0030	Intangible assets	
R0040	Deferred tax assets	22,110
R0050	Pension benefit surplus	
R0060	Property, plant & equipment held for own use	
R0070	Investments (other than assets held for index-linked and unit-linked contracts)	203,530
R0080	Property (other than for own use)	
R0090	Holdings in related undertakings, including participations	1,700
R0100	Equities	
R0110	Equities - listed	
R0120	Equities - unlisted	
R0130	Bonds	159,005
R0140	Government Bonds	62,551
R0150	Corporate Bonds	96,454
R0160	Structured notes	
R0170	Collateralised securities	
R0180	Collective Investments Undertakings	42,825
R0190	Derivatives	
R0200	Deposits other than cash equivalents	
R0210	Other investments	
R0220	Assets held for index-linked and unit-linked contracts	
R0230	Loans and mortgages	
R0240	Loans on policies	
R0250	Loans and mortgages to individuals	
R0260	Other loans and mortgages	
R0270	Reinsurance recoverables from:	674,593
R0280	Non-life and health similar to non-life	
R0290	Non-life excluding health	
R0300	Health similar to non-life	CT 1 TOO
R0310	Life and health similar to life, excluding index-linked and unit-linked	674,593
R0320	Health similar to life	47,934
R0330	Life excluding health and index-linked and unit-linked	626,659
R0340	Life index-linked and unit-linked	
R0350	Deposits to cedants	
R0360	Insurance and intermediaries receivables	
R0370	Reinsurance receivables	07.400
R0380	Receivables (trade, not insurance)	95,190
R0390	Own shares (held directly)	
R0400	Amounts due in respect of own fund items or initial fund called up but not yet paid in	
R0410	Cash and cash equivalents	1,275
R0420	Any other assets, not elsewhere shown	1,490
R0500	Total assets	998,188

S.02.01.02 Balance sheet

		Solvency II value
	Liabilities	C0010
R0510	Technical provisions - non-life	
R0520	Technical provisions - non-life (excluding health)	
R0530	TP calculated as a whole	
R0540	Best Estimate	
R0550	Risk margin	
R0560	Technical provisions - health (similar to non-life)	
R0570	TP calculated as a whole	
R0580	Best Estimate	
R0590	Risk margin	
R0600	Technical provisions - life (excluding index-linked and unit-linked)	578,581
R0610	Technical provisions - health (similar to life)	5,080
R0620	TP calculated as a whole	
R0630	Best Estimate	-14,187
R0640	Risk margin	19,267
R0650	Technical provisions - life (excluding health and index-linked and unit-linked)	573,501
R0660	TP calculated as a whole	
R0670	Best Estimate	526,588
R0680	Risk margin	46,913
R0690	Technical provisions - index-linked and unit-linked	
R0700	TP calculated as a whole	
R0710	Best Estimate	
R0720	Risk margin	
R0730	Other technical provisions	
R0740	Contingent liabilities	
R0750	Provisions other than technical provisions	68,130
R0760	Pension benefit obligations	
R0770	Deposits from reinsurers	
R0780	Deferred tax liabilities	
R0790	Derivatives	
R0800	Debts owed to credit institutions	
R0810	Financial liabilities other than debts owed to credit institutions	222
R0820	Insurance & intermediaries payables	928
R0830	Reinsurance payables	90,229
R0840	Payables (trade, not insurance)	10,761
R0850	Subordinated liabilities Subordinated liabilities not in ROE	15,000
R0860	Subordinated liabilities not in BOF Subordinated liabilities in BOF	15.000
R0870	Subordinated liabilities in BOF Any other liabilities, not also where shown	15,000
R0880	Any other liabilities, not elsewhere shown Total liabilities	4,915
R0900	Total Habilities	768,543
R1000	Excess of assets over liabilities	229,645

S.05.01.02

Premiums, claims and expenses by line of business

R1420 Reinsurers' share

R1520 Reinsurers' share

R1620 Reinsurers' share

R1720 Reinsurers' share

R1900 Expenses incurred R2500 Other expenses

R2600 Total expenses

R1410 Gross

R1500 Net

R1510 Gross

R1600 Net

R1610 Gross

R1700 Net

R1710 Gross

R1800 Net

Premiums, claims and expenses by line of business				Т			
Life		Line of Business for: life insurance obligations					
	Health insurance	Insurance with profit participation	Index-linked and unit-linked insurance	Other life insurance	Total		
1	C0210	C0220	C0230	C0240	C0300		
Premiums written							
Gross	64,722			198,576	263,297		
Reinsurers' share	27,627			84,765	112,393		
) Net	37,094			113,811	150,905		
Premiums earned							
Gross	64,722			198,576	263,297		
)Reinsurers' share	27,627			84,765	112,393		
) Net	37,094			113,811	150,905		
Claims incurred							
Gross	28,447			74,923	103,370		
) Reinsurers' share	23,007			60,597	83,604		
) Net	5,439			14,326	19,766		
Changes in other technical provisions							
Gross							
Reinsurers' share							
) Net							
Expenses incurred	36,916			113,263	150,179		
Other expenses							

150,179

S.12.01.02

Life and Health SLT Technical Provisions

	Other life insurance		Health insurance (direct busines		iness)				
		Contracts without options and guarantees	Contracts with options or guarantees	Total (Life other than health insurance, incl Unit-linked)			Contracts without options and guarantees	Contracts with options or guarantees	Total (Health similar to life insurance)
R0010 Technical provisions calculated as a whole R0020 Total Recoverables from reinsurance/SPV and Finite Re after the adjustment for expected losses due to counterparty default associated to TP calculated as a whole	C0060	C0070	C0080	C0150 - -	C	0160	C0170	C0180	C0210 - -
Technical provisions calculated as a sum of BE and RM									
R0030 Gross Best Estimate	[526,588		526,588			-14,187		-14,187
R0080 Total Recoverables from reinsurance/SPV and Finite Re after the adjustment for expected losses due to counterparty default R0090 Best estimate minus recoverables from reinsurance/SPV and Finite Re		626,659 -100,071		626,659 -100,071			47,934 -62,121		47,934 -62,121
R0100 Risk margin	46,913			46,913		19,267			19,267
Amount of the transitional on Technical Provisions R0110 Technical Provisions calculated as a whole R0120 Best estimate R0130 Risk margin									
R0200 Technical provisions - total	573,501			573,501		5,080			5,080

S.22.01.21 Impact of long term guarantees measures and transitionals

R0010	Technical provisions
R0020	Basic own funds
R0050	Eligible own funds to meet Solvency Capital Requirement
R0090	Solvency Capital Requirement
R0100	Eligible own funds to meet Minimum Capital Requirement
R0110	Minimum Capital Requirement

Amount with Long Term Guarantee measures and transitionals	Impact of transitional on technical provisions	Impact of transitional on interest rate	Impact of volatility adjustment set to zero	Impact of matching adjustment set to zero
C0010	C0030	C0050	C0070	C0090
578,581				
244,645				
267,374				
119,678				
216,679				
45,721				

S.23.01.01

Own Funds

Basic own funds before deduction for participations in other financial sector as foreseen in article 68 of Delegated Regulation 2015/35

R0010	Ordinary share capital (gross of own shares)
R0030	Share premium account related to ordinary share capital
R0040	Initial funds, members' contributions or the equivalent basic own-fund item for mutual and mutual-type undertakings
R0050	Subordinated mutual member accounts
R0070	Surplus funds
R0090	Preference shares
R0110	Share premium account related to preference shares
R0130	Reconciliation reserve
R0140	Subordinated liabilities
R0160	An amount equal to the value of net deferred tax assets
R0180	Other own fund items approved by the supervisory authority as basic own funds not specified above
	Own funds from the financial statements that should not be represented by the reconciliation reserve and do not meet the criteria to be classified as Solvency II own funds
R0220	Own funds from the financial statements that should not be represented by the reconciliation reserve and do not meet the criteria to be classified as Solvency II own funds
	Deductions
R0230	Deductions for participations in financial and credit institutions
50000	
R0290	Total basic own funds after deductions
	Ancillary own funds
R0300	Unpaid and uncalled ordinary share capital callable on demand
R0310	Unpaid and uncalled initial funds, members' contributions or the equivalent basic own fund item for mutual and mutual - type undertakings, callable on demand
R0320	Unpaid and uncalled preference shares callable on demand
R0330	
	A legally binding commitment to subscribe and pay for subordinated liabilities on demand
R0340	Letters of credit and guarantees under Article 96(2) of the Directive 2009/138/EC
R0350	Letters of credit and guarantees other than under Article 96(2) of the Directive 2009/138/EC
R0360	Supplementary members calls under first subparagraph of Article 96(3) of the Directive 2009/138/EC
R0370	Supplementary members calls - other than under first subparagraph of Article 96(3) of the Directive 2009/138/EC
R0390	Other ancillary own funds
R0400	Total ancillary own funds
	Available and eligible own funds
R0500	Total available own funds to meet the SCR
R0510	Total available own funds to meet the MCR
R0540	Total eligible own funds to meet the SCR
R0550	Total eligible own funds to meet the MCR
110550	Total eligible own funds to meet the werk
R0580	SCR
R0600	MCR
R0620	Ratio of Eligible own funds to SCR
R0640	Ratio of Eligible own funds to MCR
	Reconciliation reserve
R0700	Excess of assets over liabilities
R0710	Own shares (held directly and indirectly)
R0720	Foreseeable dividends, distributions and charges
R0730	Other basic own fund items
R0740	Adjustment for restricted own fund items in respect of matching adjustment portfolios and ring fenced funds
R0760	Reconciliation reserve
	Format days (Chr.
	Expected profits
R0770	Expected profits included in future premiums (EPIFP) - Life business
R0780	Expected profits included in future premiums (EPIFP) - Non- life business
R0790	Total Expected profits included in future premiums (EPIFP)

Total	Tier 1 unrestricted	Tier 1 restricted	Tier 2	Tier 3
C0010	C0020	C0030	C0040	C0050
301,885	301,885			
86,725	86,725			
-181,075	-181,075			
15,000			15,000	
22,110				22,110

244,645	207,535	15,000	22,110

80,000		80,000	
80,000		80,000	

324,645	207,535	95,000	22,110
222,535	207,535	15,000	
267,374	207,535	59,839	
216,679	207,535	9,144	

119,678
45,721
223%
474%

\cap	\cap	n	6

229,645
410,720
-181,075

166,779
166.779

S.25.01.21

Solvency Capital Requirement - for undertakings on Standard Formula

		Gross solvency capital requirement	USP	Simplifications
		C0110	C0090	C0120
R0010	Market risk	27,951		
R0020	Counterparty default risk	17,985	'	
R0030	Life underwriting risk	76,275		
R0040	Health underwriting risk	38,768		
R0050	Non-life underwriting risk			
R0060	Diversification	-47,852		
R0070	Intangible asset risk			
R0100	Basic Solvency Capital Requirement	113,127		
R0130 R0140	Calculation of Solvency Capital Requirement Operational risk Loss-absorbing capacity of technical provisions	C0100 12,069		
R0150	Loss-absorbing capacity of deferred taxes	-5,517		
R0160 R0200	Capital requirement for business operated in accordance with Art. 4 of Directive 2003/41/EC Solvency Capital Requirement excluding capital add-on	119,678		
R0210	Capital add-ons already set	113,078		
R0220	Solvency capital requirement	119,678		
R0400 R0410 R0420 R0430	Other information on SCR Capital requirement for duration-based equity risk sub-module Total amount of Notional Solvency Capital Requirements for remaining part Total amount of Notional Solvency Capital Requirements for ring fenced funds Total amount of Notional Solvency Capital Requirements for matching adjustment portfolios			
	Diversification effects due to RFF nSCR aggregation for article 304			

S.28.01.01 Minimum Capital Requirement - Only life or only non-life insurance or reinsurance activity

R0010	Linear formula component for non-life insurance and reinsurance obligations MCRNL Result	C0010 -		
			Net (of reinsurance/SPV) best estimate and TP calculated as a whole	Net (of reinsurance) written premiums in the last 12 months
R0020 R0030 R0040 R0050 R0060 R0070 R0080 R0100 R0110 R0120 R0130 R0140 R0150 R0160	Medical expense insurance and proportional reinsurance Income protection insurance and proportional reinsurance Workers' compensation insurance and proportional reinsurance Motor vehicle liability insurance and proportional reinsurance Other motor insurance and proportional reinsurance Marine, aviation and transport insurance and proportional reinsurance Fire and other damage to property insurance and proportional reinsurance General liability insurance and proportional reinsurance Credit and suretyship insurance and proportional reinsurance Legal expenses insurance and proportional reinsurance Assistance and proportional reinsurance Miscellaneous financial loss insurance and proportional reinsurance Non-proportional health reinsurance Non-proportional casualty reinsurance Non-proportional marine, aviation and transport reinsurance		C0020	C0030
R0170	Non-proportional property reinsurance Linear formula component for life insurance and reinsurance obligations MCRL Result	C0040 45,721		
NOZOO	WICKE RESUIT	43,721	Net (of reinsurance/SPV) best estimate and TP calculated as a whole	Net (of reinsurance/SPV) total capital at risk
R0210 R0220 R0230 R0240 R0250	Obligations with profit participation - guaranteed benefits Obligations with profit participation - future discretionary benefits Index-linked and unit-linked insurance obligations Other life (re)insurance and health (re)insurance obligations Total capital at risk for all life (re)insurance obligations		C0050	C0060 65,315,396
R0300 R0310 R0320 R0330 R0340 R0350	Overall MCR calculation Linear MCR SCR MCR cap MCR floor Combined MCR Absolute floor of the MCR	C0070 45,721 119,678 53,855 29,920 45,721 3,288		
R0400	Minimum Capital Requirement	45.721		